PricewaterhouseCoopers

PricewaterhouseCoopers Pvt. Ltd 2/5, Sarat Bose Road Kolkata 700 020 Ph.: 91 (33) 24748523, 24752910, 2476 0420 Fax: 91 (33) 24858897

JUTE ECOLABEL

ANNEXURES TO LIFE CYCLE ASSESSMENT STUDY

Annexure 1: Data Collection Format for Primary Data Collection from Different Jute Mills/ Jute Manufacturing Units



March 2006

Data Collection for the whole unit:

Unit Name:	PwC person
	Visited:
Address:	
Email:	Date of Visit:

Product Name:

1.

2.

3.

Data Source: -

Person Name – Designation – Contact Details –

Unit	Accreditation:-

	SO 14001	ISO 9000		others mention
No of employees	employed:			
Permanent empl	oyee:			
Contract employ	ee:			
Regulatory Com	bliance required under:			
Air Act:	Water Act:	Hazardous was	te	Factory Act

Any other mention bellow:

Provide a detail process flow diagram of the whole unit

Any other information:

.

<u>Provide the following information for the whole unit for the financial year 03-04 (If</u> <u>for other financial year please do mention. But all the data should be for the same</u> <u>financial year</u>)

SI.	Input	Quantity	Comment
No.			
1	Raw Material (e.g. Raw Jute		
	Tonnes/annum) Unit: 1 Bag = 50Kg.		
	b)		
	c)		
	d)		
	e)		
2	Water used in process		Source:
3	Electricity consumed in process (Mwh /		
	annum)		
4	Chemical (please specify the chemical		
	name) (tonne /annum)		

SI. No.	Input	Quantity	Comment
5	Fuel Used in process		

No.	Output	Quantity	Comment
1	Product (Please specify the product		
	name) (both in nos. or sq. meter/annum		
	and in tonnes per annum)		
	a)		
	b)		
	c)		
	d)		
2	Solid Waste generated (mention the solid		
	waste type name) (type per annum)		
	a)		
	b)		
	c)		
	d)		
	e)		
	Total		
3	Hazardous waste generated (mention the		
	hazardous waste type name) (Tonnes		
	per annum)		
	a)		
	b)		
	c)		
	d)		
	e)		
4	Point source Emission		
	a) Annual Avg. of SPM (mg/ Nm3)		
	b) Annual Avg. of NOx(mg/ Nm3)		
	c) Annual Avg. of SOx(mg/ Nm3)		
	d) Annual Avg. of VOCs(mg/ Nm3)		
	f) Total Volume of flue gas at NTP (Nm3)		
5	Effluent Discharged		
	a) Annual Avg. of BOD (mg/ lit)		
	b) Annual Avg. of COD(mg/ lit)		
	c) Annual Avg. of TDS(mg/ lit)		
	d) Annual Avg. of TSS(mg/ lit)		
	e) Annual Avg. of O&G(mg/ lit)		
	f) Annual Avg. of Total Nitrogen(mg/ lit)		
	g) Annual Avg. of Others(mg/ lit)		
	h) Total volume of effluent discharged (KL/		
	annum)		
6	Spillage to Soil/ Soil contamination		
	(Mention the name of the chemicals/ fuels/		

No.	Output	Quantity	Comment
	Oils etc. spillage with their quantity)		
	a)		
	b)		
	c)		
	d)		
7	Noise		
	a) Avg. workplace noise level in Decibel		
	b) Avg. Ambiant air noise level in Decibel		
8.	Mention the name and quantity of any		
	heavy metal or toxic chemicals used in any		
	of the process		
	a)		
	b)		
	c)		
	d)		
10	Avg. Dust concentration in the work		
	environment in mg/cubic meter; mention		
	the work area to whcih the data refers		
11	Total Tonne KM travelled for each product		
	and the mode of transporte		
	a)		
	b)		
-	c)		
-	d)		
10	Total tangent KNA travellard for Maion rows		
12.	Total tonne KM travelled for Major raw		
	materials and the mode of transporte		
	a)		
	b) c)		
	d)		
12.	Whether any occupational health hazard		
12.	reported in the past by any employee ?		
	reported in the past by any employee ?		
	Please do mention the type of disesase		
	and the reference for the person.		
13.	Whether any child labour employed in the		
10.	factory premises ?		
	Please mention the no. If any		

Mention all the standards used for product specification; raw material specification and any other in-house or third party monitoring and analysis below.

DATA COLLECTION FORMAT FOR PRODUCT WISE DETAIL DATA COLLECTION

Data collection format

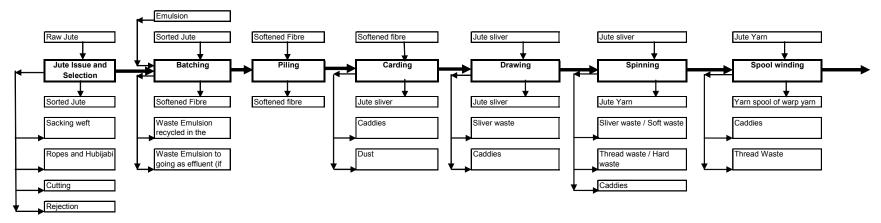
The data collection format for different jute products during gate to gate phase of life cycle are developed by considering the different elementary flow (that is, both material and energy input and output flow) throughout different unit processes. For each product category, data was tried to capture unit process wise to draw an overall process balance sheet. Based on the primary data collection, detailed data collection format has been designed as follows:

PROCESS FLOW DIAGRAM:

Please provide process balance sheet. Following is an example of process balance sheet for Jute Hessian

PROCESS BALANCE FOR HESSIAN

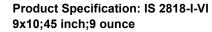
Product Specification: IS 2818-I-VI 9x10;45 inch;9 ounce

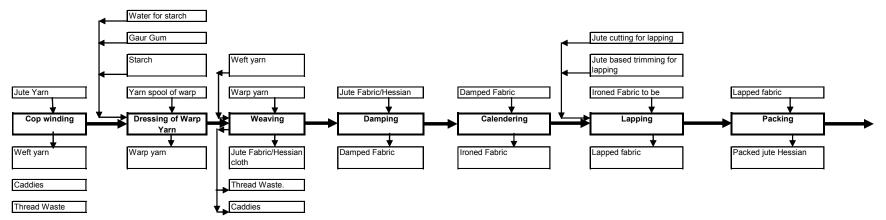


Power consumption (in KwH) per tonne of finished out put in each process [calculation based on rated HP of attached motor; Machine utilisation (%) and machine productivity per shift]:

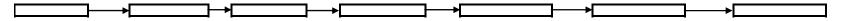


PROCESS BALANCE FOR HESSIAN (contd.)





:onsumption (in KwH) per tonne of finished out put in each process [calculation based on rated HP of attached motor; Machine utilisation (%) and machine productivity per shift]:



DATA COLLECTION AND COLLATIONS SHEET:

For each product system data sheet has been generated to capture unit process wise material and energy inputs and outputs. An example of Hessian process data balance sheet is enclosed for reference.

PROCESS BALANCE

Product Specification: IS 2818 I-IV

UNIT PROCESS: SELECTION

MATERIAL BALANCE											
Input			Dry Weight (bone dry weight of the fibre)		Output				Dry Weight		
Sr. No.	Name	Quantity	Unit	Quantity	Unit	Sr. No.	Name	Quantity	Unit	Quantity	Unit
1	Raw Jute (_% MR)		tonne		tonne	1	Sorted Jute (_% MR)		tonne		tonne
						2	Rejected (with % MR) used for other product.		tonne		tonne
	Total	100	tonne		tonne		Total		tonne		tonne

UNIT PROCESS: BATCHING PROCESS (SOFTENING PROCESS) MATERIAL BALANCE											
Input			Dry Weight		Output				Dry Weight		
Sr. No.	Name	Quantity	Unit		Unit	Sr. No.	Name	Quantity	Unit	Quantity	Unit
1	Sorted Jute Fibre (% MR)		tonne		tonne	1	Softened Fibre (% MR)		tonne		tonne
2	Emulsion applied;		tonne		tonne	2	Emulsion to Sorted Jute fibre		tonne		tonne
						3	waste emulsion generated is recycled		tonne		tonne
						4	Dropage (with _% MR)		tonne		tonne
	Total		tonne		tonne		Total		tonne		tonne

NA

ENERG	ENERGY BALANCE											
SI. No.	Machine	Basic Machine utilisation%	Rated HP per M/c	Machine output tonne/8 hr	Kwh per M/c per 8 Hr. at UF	KWh/tonne	Total Kwh/process	Total Kwh				
1	Emulsion Plant											
2	Softener											

Composition of Emulsion					
Emulsion	kg				
jbo	kg				
soap/					
saponifying					
agent	kg				
Water	kg				
Total	kg				

Water consumption for		
Batching		

Input	Dry Weight				Output					Dry Weight	
Sr. No.	Name	Quantity	Unit	Quantity	Unit	Sr. No.	Name	Quantity	Unit	Quantity	Unit
1	Softened Fibre (_% MR)		tonne		tonne	1	Softened fibre (with % MR)		tonne		tonne
						2	Moisture loss		tonne		
	Total		tonne		tonne		Total		tonne		tonne

ENERGY BALANCE NA

	OCESS: CARDIN AL BALANCE	G									
Input				Dry weight		Outpu	t			Dry weight	
Sr. No.	Name	Quantity	Unit	Quantity	Unit	Sr. No.	Name	Quantity	Unit	Quantity	Unit
1	Softened fibre (with _% MR)		tonne		tonne	1	Jute sliver(_% MR)		tonne		tonne

			2	Dropage (with % MR)	tonne	tonne
			3	Moisture loss	tonne	
Total	tonne	toni	ne	total	tonne	tonne

ENERGY BALANCE

_			-		-	-		
SI. No.	Machine	Basic Machine utilisation%	Rated HP per M/c	Machine output tonne/8 hr	Kwh per M/c per 8 Hr. at UF	KWh/tonne	Total Kwh/tonne	TotalKwh
	Breaker							
1	Card							
2	Inter card							
	Finisher							
3	card							

UNIT PROCESS: DRAWING (INCLUDING FIRST, SECOND AND THIRD DRAWING) MATERIAL BALANCE

Input				Dry Weigh	nt	Output				Dry Weight		
Sr. No.	Name	Quantity	Unit	Quantity	Unit	Sr. No.	Name	Quantity	unit	Quantity	Unit	
1	Jute sliver (% MR)		tonne		tonne	1	Jute sliver of the required length, weight and flexibility (with % MR)		tonne		tonne	

					Total dropage including caddies etc. with% MR	tonne	tonne
				3	Moisure loss	tonne	
total	t	tonne	tonne		total	tonne	tonne

ENERGY B	ALANCE							
SI. No.	Machine	Basic Machine utilisation%	Rated HP per M/c	Machine output tonne/8 hr	Kwh per M/c per 8 Hr. at UF	KWh/tonne	Total Kwh/tonne	Total Kwh
	1st							
1	drawing							
	2nd							
2	drawing							
	3rd							
3	drawing							

Input	AL BALANCE			Dry Weight		Output				Dry Weight	
Sr. No.	Name	Quantity	Unit	Quantity	Unit	Sr. No.	Name	Quantity	Unit	Quantity	Unit
1	Jute sliver of the required length, weight and flexibility (with % MR)		tonne		tonne	1	Jute Yarn (with% MR)		tonne		tonne

			2	Total loss due to gropage with% MR	tonne	tonne
			3	Moisture loss	 tonne	
			4	SPM (suspended particulate matter)	tonne	
TOTAL	tonne	tonne		TOTAL	tonne	tonne

ENERGY B	ALANCE							
SI. No.	Machine	Basic Machine utilisation%	Rated HP per M/c	Machine output tonne/8 hr	Kwh per M/c per 8 Hr. at UF	KWh/tonne	Total Kwh/tonne	TotalKwh
1	Spinning (100 spindle basis)							

MATERIA BALANC											
Input				Dry Weight		Output				Dry Weight	
Sr. No.	Name	Quantity	Unit	Quantity	Unit	Sr. No.	Name	Quantity	Unit	Quantity	l
1	Jute Yarn (with % MR)		tonne		tonne	1	Yarn in spool form (with % MR)		tonne		to

				2	Thread Waste (with % MR)	tonne	to
				3	Moisture loss	 tonne	
Total	to	onne	tonne		Total	tonne	to

Energy Balance:

SI. No.	Machine	Basic Machine utilisation%	Rated HP per M/c	Machine output tonne/8 hr	Kwh per M/c per 8 Hr. at UF	KWh/tonne	TotalKwh
1	spool winding						

UNIT PROCESS: COP WINDING OR WEFT WINDING MATERIAL BALANCE												
Input				Dry Weigh	nt	Output				Dry Weight Quantity Unit tonne		
Sr. No.	Name	Quantity	Unit	Quantity	Unit	Sr. No.	Name	Quantity	Unit	Quantity	Unit	
1	Jute Yarn (with % MR)		tonne		tonne	1	Yarn in cop form (with % MR)		tonne		tonne	

			2	Thread Waste with % MR	tonne	tonne
			3	Moisture loss	tonne	
Total	tonne	tonne		Total	tonne	tonne

SI. No.	Machine	Basic Machine utilisation%	Rated HP per M/c	Machine output tonne/8 hr	Kwh per M/c per 8 Hr. at UF	KWh/tonne	TotalKwh
1	Cop winding						

UNIT PROCESS: SIEZING AND DRESSING FOR SPOOL YARN OR WARP YARN MATERIAL BALANCE												
Input Dry					ht	Output Dry w					weight	
Sr. No.	Name	Quantity	Unit	Quantity	Unit	Sr. No.	Name	Quantity	Unit	Quantity	Unit	

1	Yarn spool of warp yarn (with% moisture	tonne	tonne 1	Warp yarn	tonne	tonne
2	Starch (tonne)	tonne	tonne 2	Starch recycled	tonne	tonne
3	Gaur Gum (tonne)	tonne	tonne 3	SO2 emission from Stack		
4	Na silico fluoride	tonne	tonne 4	SPM emission from stack		
5	Water for starch solution	KL	5	NOx emission from stack		
	total	tonne	tonne	total	tonne	
	Steam required for dressing	tonne				
	Coalrequirementforgeneratingsteam fordressing	tonne				
	Caddies requirement for generation of steam for beaming	tonne				

ENERGY BALANCE

SI. No.	Machine used in unit process	Basic Machine utilisation%	Rated HP per M/c	Machine output tonne/8 hr	Kwh per M/c per 8 Hr. at UF	KWh/tonne	KWH for total process out put	Total energy for the total process output in KWH
1	Beaming							

Fuel Utilisation:

Caddies consumption	tonne/day
Coal consumption	tonne/day

Water Calculation

Sr. No.	Name	Quantity	Unit
1	Water for steam		KL
2	Water for starch solution		KL

Steam consumption:

Steam generation per day:	tonne
Steam for dressing	tonne

Steam for dyeing & bleaching	tonne
Quantity of yarn spool dressed per day; (considering production per shift per machine)	tonne
Steam required tonne of yarn dressed	tonne

	Fuel Consumption per day for steam generation	Calorific value supplied by the client (Kcal/kg)	total fuel energy consumed per day for steam generation(in GJ)	Energy contrik for Bea per da	oution aming	Energy contributio for dying and bleaching per day(G	on J)	energy requiremo per tonne sized war yarn produced GJ)	of p	CO2 emissio per toni hessian beamed sized produce (tonne)	ne of /		
Caddies consumption													
Coal consumtion													
Total													
UNIT PROCES						-							
Input			Dry	weight		Output						Dry weight	
Sr. No.	Name	Quantity	Unit Qua		Unit		me		Quant	ity	Unit	Quantity	Unit

1	Warp yarn (including% MR	tonne	tonne	1	Jute Fabric/Hessian cloth (with _% MR)	tonne	tonne
2	Weft yarn (with % moisture)	 tonne	tonne	2	Thread Waste	 tonne	tonne
				3	Caddies	tonne	tonne
				4	Moisture loss	tonne	
	Total	tonne	tonne		Total	tonne	tonne

ENE	ERGY BA	ALANCE							
SI. N	No.	Machine	Basic Machine utilisation%	Rated HP per M/c	Machine output tonne/8 hr	Kwh per M/c per 8 Hr. at UF	KWh/tonne	KWH for total process out put	Total energy for the total process output in KWH
	1	loom							

UNIT PROCESS: DAMPING

MATERIAL BALA	NCE										
Input				Dry weight	t	Output				Dry weigh	t
Sr. No.	Name	Quantity	Unit	Quantity	Unit	Sr. No.	Name	Quantity	Unit	Quantity	Unit

1	Jute Fabric/Hessian cloth (with% MR)	tonne	tonne	1	Jute Fabric/Hessian cloth (with % MR)	tonne	tonne
	Total		tonne		Total		tonne

SI. No.	Machine	Basic Machine utilisation%	Rated HP per M/c	Machine output tonne/8 hr	Kwh per M/c per 8 Hr. at UF	KWh/tonne	Total energy for the total process output in KWH
1	Damping						

	OCESS: CALENDER	ING									
MATERI	AL BALANCE										
Input				Dry weigh	t	Outpu	t			Dry weigh	nt
Sr. No.	Name	Quantity	Unit	Quantity	Unit	Sr. No.	Name	Quantity	Unit	Quantity	Unit
1	Jute Fabric/Hessian cloth (with _% MR)		tonne		tonne	1	Ironed Fabric With% MR		tonne		tonne
						2	Moisture loss		tonne		
	Total		tonne		tonne		Total		tonne		tonne

SI. No.	Machine	Basic Machine utilisation%	Rated HP per M/c	Machine output tonne/8 hr	Kwh per M/c per 8 Hr. at UF	KWh/tonne	Total energy for the total process output in KWH
1	Calendaring machine						

UNIT PROCESS: LAPPING AND FOLDING

Input				Dry weigh	nt	Output				Dry weight	
Sr. No.	Name	Quantity	Unit	Quantity	Unit	Sr. No.	Name	Quantity	Unit	Quantity	Unit
1	Ironed Fabric With % MR		tonne		tonne	1	Lapped fabric (% MR)		tonne		tonne
	total		tonne		tonne		total		tonne		tonne

SI. No.	Machine	Basic Machine utilisation%	Rated HP per M/c	Machine output tonne/8 hr	Kwh per M/c per 8 Hr. at UF	KWh/tonne	Total energy for the total process output in KWH
1	Lapping machine						

UNIT PROCESS: PACKING

MATERIAL BALANCE

Input				Dry weight		Output				Dry weight	
Sr. No.	Name	Quantity	Unit	Quantity	Unit	Sr. No.	Name	Quantity	Unit	Quantity	Unit
1	Lapped fabric (% MR)		tonne		tonne	1	Packed jute Hessian		bales		tonne
2	Hoofs and buckles and pins:@ kg/ bale		tonne		tonne	2	Hoofs and buckles and pins: @ kg/ bale				
3	Pack sheet and hand swing thread: @ kg/bale		tonne		tonne	3	Pack sheet and hand swing thread: @ kg/bale				
	Total		tonne		tonne		total		bales		tonne

Note: Please mention the bale weight

SI. No.	Machine	Basic Machine utilisation%	Rated HP per M/c	Machine output tonnes of finished hessian /8 hr	Kwh per M/c per 8 Hr. at UF	KWh/tonne of finished hessaian packed	Total energy for the total process output in KWH
1	Hydraulic press						

One bale composition for Hessian:							
	tonne						
Fabric							
Hoofs and buckles							
and pins:@kg/ bale							
Pack sheet and							
hand swing thread:							
@ kg/bale							
Total							

Bailing Capacity of Hydraulic press for Hessian	
Production /day	tonne
Water requirement/day(considering the make up water every day)	tonne
Water requirement for baling above production	

INVEN [®]	TORY ANALYSIS DATA COLLECTION SHEET Total Raw Jute consumption Total Production of Finished Hessian with% MR Total packed weight of the above quantity of finished Hessian		tonne tonne tonne		
INPUT					
Sr. No.	Parameter	Total Quantity	Unit	Input per tonne of finished hessian produced and transported	Unit
1	Total water Water consumption for preparation of applied emulsion, sizing chemical and hydraulic press		tonne		tonne/tonne of finished Hessian
2	Raw jute consumption (% MR)		tonne		tonne/tonne of finished Hessian
3	Coal consumption for steam generation		tonne		tonne/tonne of finished Hessian
4	Caddies consumption for steam generation		tonne		tonne/tonne of finished Hessian
5	JBO consumption for preparation of applied emulsion		tonne		tonne/tonne of finished Hessian
6	Soap/ detergent for preparation of applied emulsion		tonne		tonne/tonne of finished Hessian
7	Starch uptake		tonne		tonne/tonne of finished Hessian

8	Gum	tonne	tonne/tonne of finished Hessian
9	Energy (considering the power contribution from DG set during power failure as negligible)	KwH	KwH/tonne of finished Hessian
10	Pack sheet and hand swing thread	tonne	tonne/tonne of finished Hessian
11	Hoofs and buckles and pins	tonne	tonne/tonne of finished Hessian
10	Manpower	hands	Hands/tonne of finished Hessian

Emission

Sr. No.	Parameter	Total Quantity	Unit	Emission per tonne of finished hessian produced and transported	Unit
Emission to water:					
1	Effluent treated (considering the effluent contribution from batching process only)		KL		KL/tonne of finished Hessian
2	pH				

3	BOD	Tonne	tonne/tonne of finished Hessian
4	COD	Tonne	
5	TSS	Tonne	tonne/tonne of finished Hessian
6	TDS	Tonne	
7	O&G	Tonne	tonne/tonne of finished Hessian
8	Cr		

Solid waste generation		 	
	Total jute waste (at different % MR)generated in the whole process	Tonne	tonne/tonne of finished Hessian
	Jute waste reused in other products (at Diff. %MR); mainly non export items(Other than Geo Textiles)	Tonne	tonne/tonne of finished Hessian
	Jute caddies and dust (out of total waste) with diff. MR % used in boiler	Tonne	tonne/tonne of finished Hessian
	Coal ash	Tonne	tonne/tonne of finished Hessian

Emission to Air from Stack:			
	SPM	Tonne	tonne/tonne of finished Hessian
	RSPM	Tonne	
	Sox	Tonne	tonne/tonne of finished Hessian
	Nox	Tonne	tonne/tonne of finished Hessian
	VOC (FROM jbo)	Tonne	
	CO2 (From fossil fuel)	Tonne	tonne/tonne of finished Hessian
	CO2 (From freight)	Tonne	tonne/tonne of finished Hessian transported
	CO2 (From purchased electricity)	Tonne	tonne/tonne of finished Hessian

Effluent parameters data	
Parameters	Final discharge point
рН	
BOD	
COD	
TSS	
O&G	
Cr	

Emission param Parameter SPM SO2 NOx	eters data: with 12% CO2 correction	Unit mg/Nm3 mg/Nm3 mg/Nm3
со		%
emission flow rate		Nm3/Hr
Avg. Boiler run hr./day		Hr./day

PricewaterhouseCoopers

PricewaterhouseCoopers Pvt. Ltd 2/5, Sarat Bose Road Kolkata 700 020 Ph.: 91 (33) 24748523, 24752910, 2476 0420 Fax: 91 (33) 24858897

JUTE ECOLABEL

ANNEXURES TO LIFE CYCLE ASSESSMENT STUDY

Annexure 2: Details of Mill wise Data collection



March 2006

Sr. No.	Mill	Data collected on Products
1	Gloster Jute Mills Ltd., West Bengal	Jute Yarn, Hessian, Hydrocarbon Free quality jute Hessian and sacking, Jute Floor covering , Jute Geotextiles – Woven type (both rot proof and fire retardant), Jute Geotextiles-(without any chemical treatment)
2	The Ganges Manufacturing Co. Ltd., West Bengal	Jute Yarn, Hessian, Hydrocarbon Free quality jute Hessian and sacking
3	Hastings Jute Mills, West Bengal	Jute Yarn, Hessian, Hydrocarbon Free quality jute Hessian and sacking
4	Champdany Industries Ltd., West Bengal	Floor covering, Jute yarn, Hessian, Hydrocarbon Free Jute Hessian or sacking
5	Birla Corporation Limited, West Bengal	Jute yarn, Hessian, Hydrocarbon Free Jute Hessian and sacking, Non woven jute geotextile
6	The East India Natural Goods Co., West Bengal	Shopping bag
7	Asim Kar (Export Division), West Bengal	Dyeing and Bleaching Process
8	Nuage (A house of diversified jute products), West Bengal	Dyeing and Bleaching Process
9	Ratna Handlooms, Warangal, AP	Floor covering
10	The Balaji International, Warangal, AP	Floor covering
11	Ramchander Motilal Enterprises, Jaipur	Shopping bag, Floor covering
12	Art India, Jaipur	Jute rugs, Floor covering
13	The Hans, Panipat	Floor covering
14	R.K. Dyeing Industry, Panipat	Dyeing and Bleaching Industry

PricewaterhouseCoopers

PricewaterhouseCoopers Pvt. Ltd 2/5, Sarat Bose Road Kolkata 700 020 Ph.: 91 (33) 24748523, 24752910, 2476 0420 Fax: 91 (33) 24858897

JUTE ECOLABEL

ANNEXURES TO LIFE CYCLE ASSESSMENT STUDY

Annexure 3: Qualitative and Quantitative Description of Unit processes



March 2006

Life cycle Assessment of Jute- detailed system boundary

Environmental Life-Cycle Assessment (LCA) provides a framework for identifying and evaluating environmental burdens associated with the life cycles of jute in a "cradle-to-grave" approach. In other words, life cycle assessment aims at identifying the environmental impacts associated with the manufacturing and use of jute products right from the stage of extraction of raw materials to the final disposal. LCA for jute would consider various life cycle stages right from growing jute, to the final disposal, when the fibers after use in one form or the other are disposed.

Therefore the entire life cycle of jute can be categorized into three phases:

Phase I:

Production of raw jute; a cradle to gate approach, comprising of the following sub-phases

- Cultivation and production of fibre
- Transportation from farm to mill

Phase II:

Processing of fibre into finished product by mills, a gate to gate approach; processing within the mills premises

Phase III:

Use and disposal of the product; a gate to grave approach, comprising the following sub-phases

- Transportation from production end to consumer end
- Use and disposal of jute products by the ultimate consumers

Phase I: Cultivation and production of fibre:

Jute fibre is obtained from the tiliaceous plant species, viz. Corcorus capsularis and Corchorus olitorius . the fibres from two species, capsularis and olitorius are popularly known as white and tossa respectively. White jute is traditionally grown in low and mid land thriving under waterlogged conditions. Tossa jute is mainly grown in mid and high land area and cannot withstand water stagnation, particularly at the early stage of growth.

The cultivation of jute is practiced in the eastern and north eastern states, namely Assam, Bihar, Meghalaya, Orissa, Tripura and West Bengal. The state of West Bengal alone accounts for 63% of the area and 67% of production of jute in the country. Three districts in West Bengal, viz. Murshidabad, Paschim Dinajpore and Cochbihar accounts for 27% of the total coverage of jute in the country.

The cultivation of jute involves the following steps:

Agricultural Phase:

Land preparation:

To prepare the soil for jute sowing, five to six deep ploughings, alternatively followed by laddering are required. Weeds and stubbles of previous crop are removed. If the soils are acidic in nature then soil amelionent has to be applied. Lime or dolomite at the rate of 1 to 4 ton per ha depending upon the soil type and extent of soil acidity has to be applied at least six weeks before sowing and once in three years depending upon the soil test result.

Seed treatment is sometimes undertaken particularly to avoid the infection of diseases to the crop. Seed treatment is usually done with organo mercurial fungicide like Agrosan GN or Ceresan at the rate of 5gm per kg of seed or Dithane M at the rate of 2gm per kg of seed.

Sowing:

The seeds are mostly spread crosswise and after germination the excess plants are thinned out to maintain the spacing of 10 cm apart from plant to plant. Sowing time differs from area to area on the basis of pre-monsoon showers, availability of the residual moisture and variety. Accordingly sowing starts in middle March and may be staggered up to May.

Manuring

Both organic and inorganic manures are applied to the crop in cultivation in order to obtain higher yield of the crop. At least 4 to 7 ton of organic manure, i.e. compost or farmyard manure is applied per hector. The organic manure is mixed with the soil during land preparation. Depending upon the soil nutrient status and quantum of organic manure applications, the following quantity of nutrients through inorganic fertilizers are applied in jute:

N: 20-80 kg/ha

P2O5: 20-40 kg/ha

K2O: 20-60 kg/ha

Weeding and thinning of jute crop is undertaken once at 2-3 weeks after sowing and the second at 5-6 weeks after sowing.

Irrigation:

Jute requires about 50 cm water for its growth and development. In India about 15 % jute area is irrigated and the remaining once is rain fed. If the rainfall is not sufficient, the water requirement is supplemented through irrigation. At sowing time, if the soil moisture is not sufficient, then pre-sowing irrigation is to be given. After sowing, usually one or two irrigation at an interval of about 20 days is required at the initial stages of growth. Thereafter monsoon rains supplement the irrigation.

Intercultural Operations:

Weeding, thinning and weed hoeing are the important intercultural operation in jute cultivation. Weedicides like Dalapon and MSMA (Mono Sodium Methane Arsenate) are used @3-4 kg/ha of each to control grasses and sages.

Pest Control:

Jute is attacked by a number of pests during different stages of growth. The major pests are indigo caterpillar, thrips, burrowing or field cricket, stem-weevil, red mite, semilooper. Hairy caterpillar, yellow mites and nematodes. These are treated by different types of pesticides

Sometimes, however, jute growers instead of facing one pest problem, come across a number of pests which occur one after another forming a pest complex in jute crop. The sequence pf such jute crops is often repeated every year. For the effective management of such pest complex formation, expert recommends the following chemical control schedule in which four sprays of endosulfan of 0.075 % at 15 days interval. The first spray is adjusted according to the occurrence of pests from place to place and year to year and species of the jute.

Spray	Approx time for application	Pest complex	Quantity of pesticide (per ha)	Volume of water per ha		
				HV	LV	
First	Early to mid June	Stem-weevil, yellow mite	1.0 litre endosulfan 35 EC	500	50	
Second	End of June to early July	Stem-weevil, yellow mite, semilooper, hairy caterpillar	1.2 litre endosulfan 35 EC	600	60	
Third	Mid to third week of July	semilooper, hairy caterpillar	1.4 litre endosulfan 35 EC	700	70	
Fourth	Mid August	semilooper, hairy caterpillar	1.6 litre endosulfan 35 EC	800	80	

Jute Retting Phase:

Jute crop can be /harvested any time between 100-150 days. Early harvested gives less yield but finer fibre. After harvesting the jute bundles are kept in the field for 2-3 days to allow leaf shredding. The bundles of jute stems after defoliation are placed in retting tank in "Jak" and weighed down under water at a depth of 10 cm.

Retting is done best in free flowing water. However in India particularly the entire retting operation is carried out in stagnant pools of water like ponds, ditches, roadside canals, depression and similar water bodies.

Retting is carried out by a complex enzyme action of microbes dwelling naturally in the retting tank. Retting is a microbial process by which the fibre from the wood core (stick) is loosened. Bacteria (both aerobic and anaerobic) and fungi act upon the soft tissues of the stem, which on dissolution makes it easy to separate fibre from core (stick). Retting is complete when the fibre separates easily from the inner woody core of the stem. After washing, the fibre bundles are dried up in mild sun over a bamboo frame. A normal temperature of 340C it takes generally 8-12 days for complete ratting. The fibre bundles are then graded and made into "morahs".

Transportation of Jute from Farm to Mill:

The movement of jute from the field to the mill takes place in three distinct stages. In the initial stage jute moves in cycle vans and bullock carts from villages to the primary assembling markets, which are small rural markets. In next stage jute is transported mostly by tracks from the rural markets to the secondary markets, which are baling centre. In the third and final stage jute moves in the form of "kachcha bales" from the upcountry balling centres to the terminal market in city, press houses of "pucca bales" and jute mills.

Jute is sold in upcountry markets in generally unassorted condition. The kutcha balers in the secondary markets prepare the unassorted jute for sales to terminal markets and jute mills after selecting the unassorted jute into the generally recognized commercial grades and subsequently packing such material into kachcha bales.

Phase II: Processing of fibre into finished product by mills, a gate to gate approach; processing within the mills premises

Processing of jute fibre into finished goods:

Processing of raw jute into finished jute products involves different unit processes. Some of the unit processes are common to many products and some are product specific.

The unit processes can be described as follows:

Selection:

The process consists of opening the new jute bales, inspecting each morah to fid out the defect, removing the defective portion from the morah and placing the morahs into a handcart or on the ground . selection is purely visual and carried out by experienced worker.

Softening:

The rigid jute fibres and the fibre joints in the meshy jute seeds are treated with an oilwater emulsion in order to make the material suitable for subsequent machine processing. During this process the jute fibres are also cleaned from loosely adhered extraneous matter. The nature of emulsion varies with the type of end products that are manufactured. Mineral oil is used as the softening medium for all standards jute products. The emulsion of oila nd water and the pressure of fluted rollers through which it is passed makes the fibre damp and pliable. However, for subsequent production of Hydrocarbon Free jute bags and cloth as well as decorative jute fibre required for manufacture of diversified jute products, softening is done with rice bran oil and suitable additives.

Piling/Conditioning

Jute seeds added with emulsion are piled under a close cover for a period between 1-3 days, facilitating softening of jute seeds by biological action. This process is known as piling.

Carding:

Carding is mainly a combing operation and is carried out to convert the long and meshy jute seeds into spinnable fibre of desired linear density known as slivers. Carding is usually carried out in 2 or 3 stages. After 2 to 3 days this meshy structure of jute is passed through a sense of carding machines, which are arranged in an increasing order of fineness. The Breaker Card as the machine is so termed breaks down the meshy structures into individual long entities of filaments as far as possible and also removes dust and other impurities.

The product now becomes finer, softer and cleaner in appearance. It is then passed through the Inner and Finishing Cards where the stands are further cleaned and become much more finer and softer. The sliver as it comes out from the Finisher Card is only moderately uniform, while the fibres of which it is composed are somewhat mixed up, far from being straight or parallel.

Drawing:

In this process the sliver width and thickness are reduced in order to facilitate spinning of sliver. The operation is normally carried out in 3 stages. The sliver after being successfully passed through each of the Drawing Frame now becomes more uniform and also reduced to a more suitable length for the Spinning Frame. The general appearance of the resultant product at this stage is soft, pliable, dry and straight.

Spinning:

The operations carried out to produce yarn from sliver, which is subjected to elongation to the specified linear density and then twisting for developing necessary yarn strength. Spinning Frame consists of 4 $\frac{1}{4}$ and 5 $\frac{1}{2}$ Slip Draft Spinning Frame, where the sliver is drawn out to the required count of Yarn.

Winding:

The operation provides yarn as spool and cops for the requirement of succeeding operations of beaming and weaving. The sliver is twisted to the degree for the purpose for which the yarn is intended, and ultimately wounded to a Bobbin (twisting increases tensile strength of the fibre). Several of these Bobbins are run in succession and the yarn is wound to form a bigger package. The winding is referred to as roll winding.

The finished yarn as it now may be termed is finally twisted on a Twist Frame. Twisting Frames are of various types and any one may be used depending upon the ply of the twine desired. The yarn from the roll winder is run down on to the twisting frame in opposite direction to that of the component yarns to prevent untwisting and maintain strength in finished twine. The warp and weft are spun to to similar bobbins in Cop winding and spool winding machines.

Beaming:

The operation follows spool winding. Warp Yarn is beamed in a beaming machine by moistening along with water heavily and winding hem onto loom beam in a compact and hard matter covering the entire space. The main purpose of beaming is to supply beams with yarn wound on them and having proper width and correct number of ends for weaving a specified cloth.

Weaving:

The operation is the interfaces between wrap and waft yarns to produce the fibre of desired specification. The fabric may be for use as Hessian, sacking or geotextiles. In the weaving section these are separate looms for Hessian and sacking. Quality fabrics are woven on modern looms. e.g. Dornier, Sulzer etc.

Damping:

In this stage the rolled woven cloth is unrolled and water is sprinkled on it continuously in order to make it moist prior to calendering operation.

Calendering

This operation consists of ironing the cloth in order to produce better cover and surface finish.

After this stage separate operations are carried out for manufacture of hessian and bags.

Cutting:

The cloth is cut to the required length for sacking or bag.

Hemming:

The stitching is provided at new edges after folding of the fabric to prevent fraying of yarns.

Seaming:(for bags)

The seam is provided along the selvedge to manufacture a bag.

Branding (for bag)

Bags are branded manually by screen-printing method.

Bundling: (for bag)

Bundles of 25 bags are made prior to baling.

Packing (For bags)

Bales are formed with theses bundles with the help of a baling press. For A twill 400 bags (16 bundles), for B twill 300 bags (12 bundles) whereas for 50 kg bags, 500 bags (20 kg) are packed in each bale. The collected bags are suitably baled in Hydraulic Press before they are shipped.

Lapping or folding (for Hessian):

A lapping machine folds the cut of Hessian into sizes suitable for packing and baling by means of hydraulic press.

Packing (for Hessian):

The operation is similar to those for bags.

Manufacturing of jute shopping bag:

The manufacturing of shopping bag begins with the procurement of Hessia n.After procurement the jute fabric is transported to Bleaching and dyeing unit for further processing.

Scouring: In scouring stage the grey jute fabric is loaded into the Jiggar machine. This process is carried out to get rid of oil, grease and dirt from fabric, so that the bleaching and dyeing process can be optimized.

Washing:

A number of intermediate washings are there to ensure that a smallest amount of excess chemicals are not there on the jute fabric.

Bleaching:

Washed grey fabric has been bleached with hydrogen peroxide in presence of sodium silicate, caustic soda and acetic acid. Soft water re generally used for this process.

Steam Generation:

The fossil fuel are generally used to generate steam., which is used during bleaching, dyeing and washing processes.

Dyeing:

For dyeing of Jute fabric, generally solophenyl dyes (Azo free dyes) are used.

Lamination:

Generally the bleached and dyed fabric are laminated with LDPE granules.

Cutting and Screen printing (for shopping bag):

the laminated fabric are cut to the desired size for shopping bag. Then by process of screen printing the design is printed on the fabric. The screen printing is a solvent based process.

Fitting and packing of Jute bags:

Then the panels are stitched together. Handles and chain/ zippers are then fitted. The finished products are packed in cartons. one container of 20 ft contains 220 No. of 21x19x18 curtain box, each box containing 50 shopping bags and each bag weighs 240 gm.

Manufacturing of jute Floor covering:

Floor covering manufacturing can be sub-divided into unit processes like selection, batching, piling, carding, drawing, spinning, spool winding, twisting, precision winding, seizing, cop winding, weaving, bailing and packing.

Phase III: Use and disposal of the product; a gate to grave approach

After manufacturing, Jute products are transported to export market through sea

Manually a jute bag undergoes ten handlings from the stage of procurement to its final stage of distribution. For example the entry of a gunny bag in FCI's operation starts at the time of procurement in a mandi (unregulated market). At this stage food grains are filled in, bagged, stitched manually or by machines, loaded into trucks, transported, unloaded and stacked in a surplus state. Subsequently, after some storage and preservation of food grains and sugar, it is dispatched, loaded into trucks/wagon, moved and again unloaded and stacked and finally dispatched for issue under PDS in a deficit state. The average transport load varies from 1200 to 1500 kms. Jute bags are also used for packing items like potato, cement and fertilizer.

After the jute bags are emptied of their contents, they are repaired and sent for re use on an average a jute bag undergoes six reuses. Finally rag pickers and ultimate disposal pick up the jute bag by decomposition in the soil.

Power looms use the jute yarn, which is sold by the jute mills, and handlooms for conversion into fabric for use by manufactures of jute diversified products. Also the carpet weaving mills use the yarn for manufacture of carpets.

Hydrocarbon Free jute bags are used mainly for packing cocoa beans in the export markets, which are major growers of cocoa. The major importers of cocoa beans are located in Europe and USA and in these developed countries empty jute bags, unless reused for food aid packaging meant for developing countries, will be subjected to normal disposal procedures, mostly incineration.

Geotextiles are mainly used for arresting soil erosion and undergo decomposition in the soil. Jute geotextile finds its application in the following area also:

- Protection of river bank
- Strengthening of road when used as an intervening layer between sub grade and sub base
- Agro plant mulching
- Rural road pavement construction
- Filtration by retaining soil particles on the one hand and ensuring permeability of water through and along it on the other hand.

PricewaterhouseCoopers

PricewaterhouseCoopers Pvt. Ltd 2/5, Sarat Bose Road Kolkata 700 020 Ph.: 91 (33) 24748523, 24752910, 2476 0420 Fax: 91 (33) 24858897

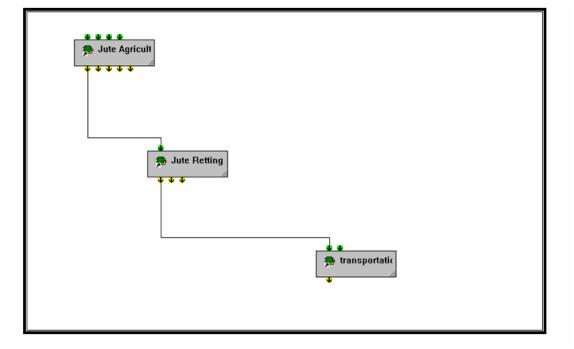
JUTE ECOLABEL

ANNEXURES TO LIFE CYCLE ASSESSMENT STUDY

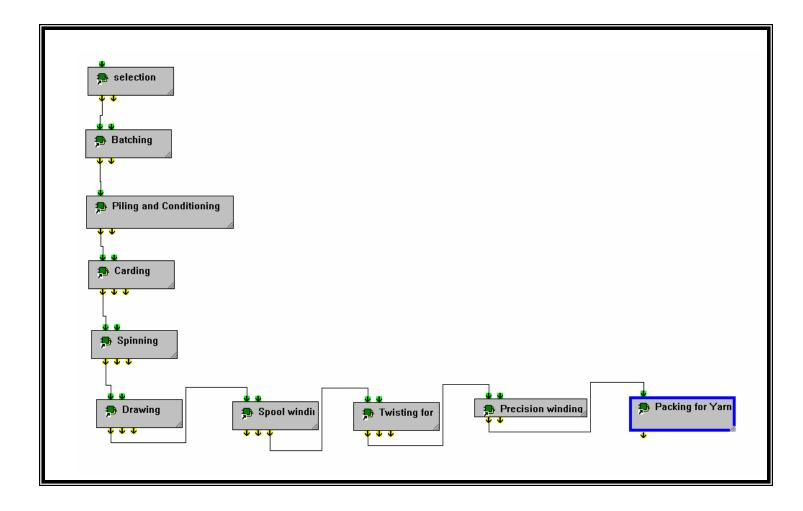
Annexure 4: Modeling of Jute Life Cycle Processes in TEAM



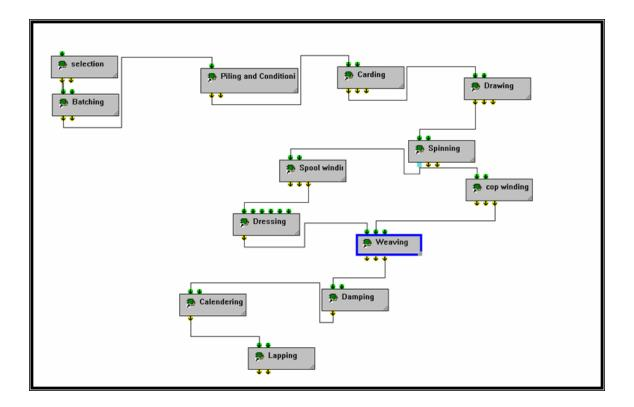
March 2006



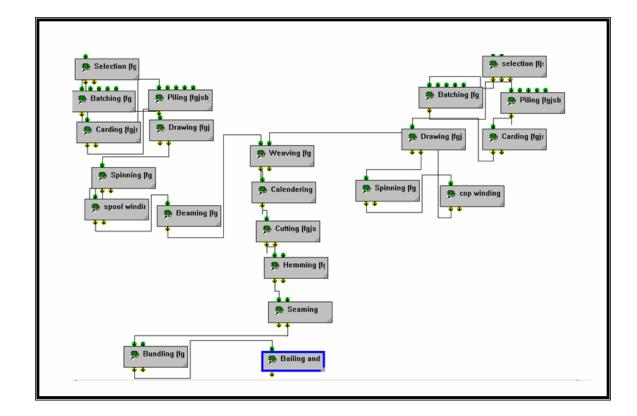
Modelling for Gate to Gate Phase of Jute Yarn



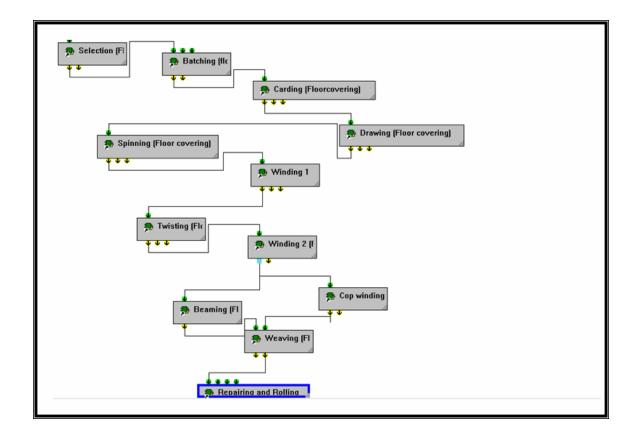
Modelling for Gate to Gate Phase of Jute Hessian



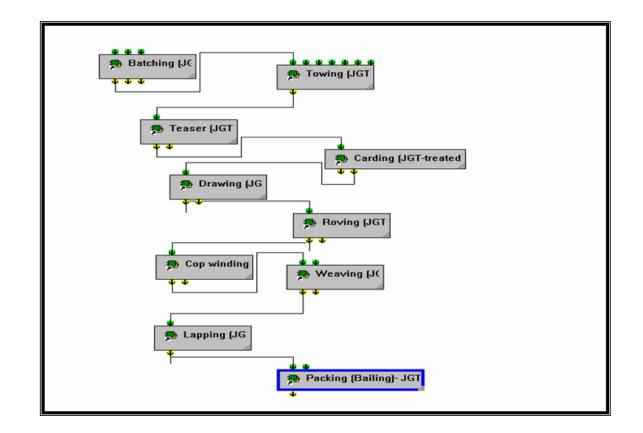
Modelling for Gate to Gate Phase of Jute Hydrocarbon Free Jute Bag



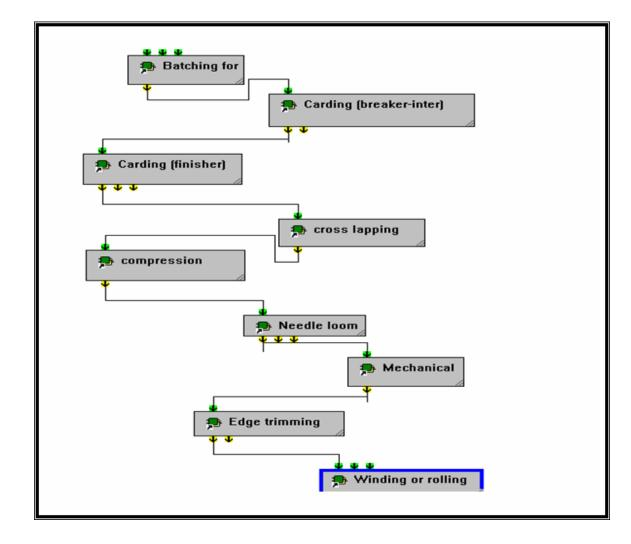
Modelling for Gate to Gate Phase of Jute Floor covering



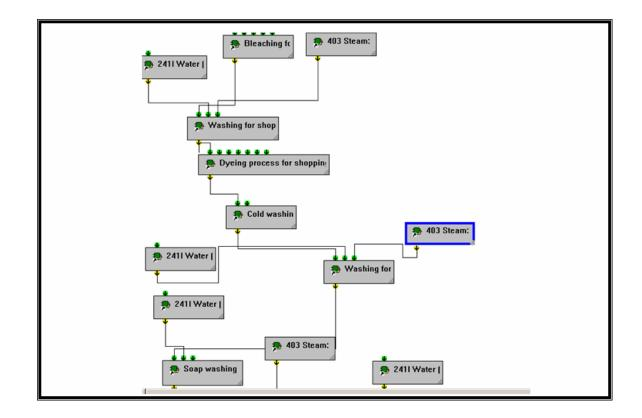
Modelling for Gate to Gate Phase of Jute Geotextiles (Woven)



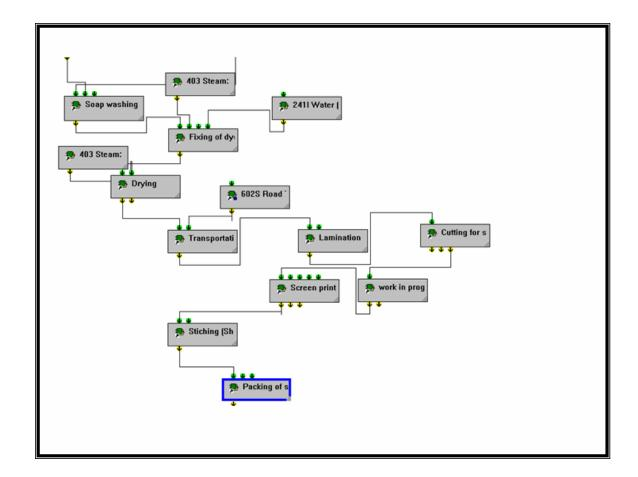
Modelling for Gate to Gate Phase of Jute Felt



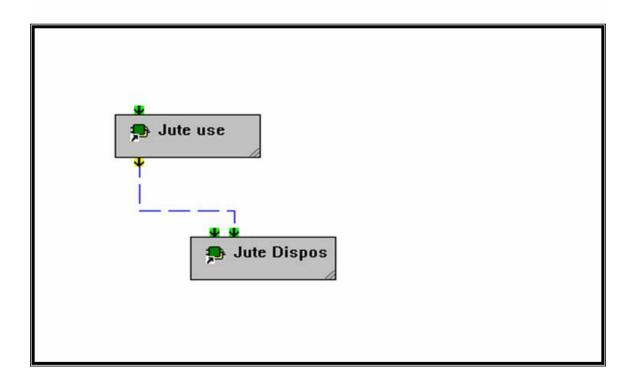
Modelling for Gate to Gate Phase of Jute Shopping Bag



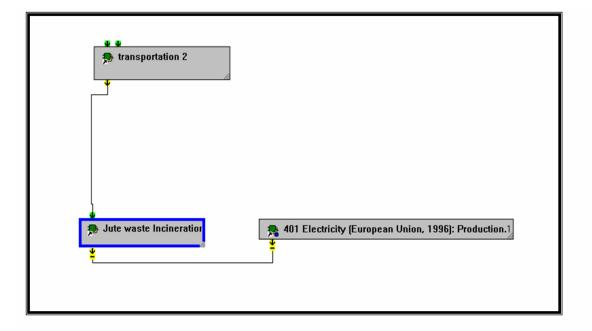
Modelling for Gate to Gate Phase of Jute Shopping Bag (contd.)



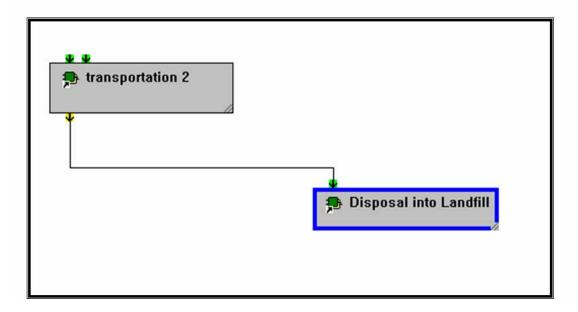
Modelling for Gate to Grave Phase of Jute Products (other than Jute Geotextile)



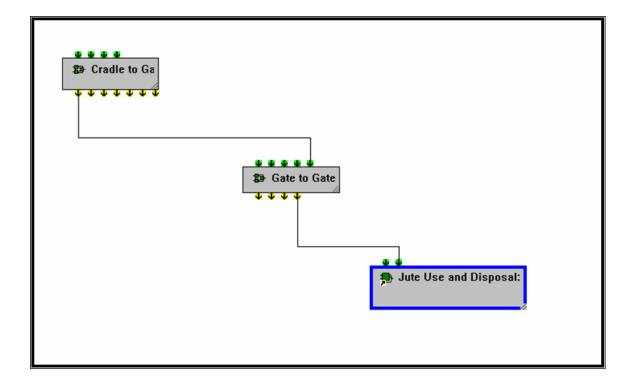
Modelling for Jute Disposal Part of Gate to Grave Phase of Jute Products: Through waste to energy Incineration process



Modelling for Jute Disposal Part of Gate to Grave Phase of Jute Products: Through disposal into Managed Landfill with Methane capture facility



Modelling for Gate to Grave Phase of Jute Geotextiles



PricewaterhouseCoopers

PricewaterhouseCoopers Pvt. Ltd 2/5, Sarat Bose Road Kolkata 700 020 Ph.: 91 (33) 24748523, 24752910, 2476 0420 Fax: 91 (33) 24858897

JUTE ECOLABEL

ANNEXURES TO LIFE CYCLE ASSESSMENT STUDY

Annexure 5: Inventory data for Jute Life Cycle



March 2006

Life Cycle Inventory data for Yarn:

Phase I: Agricultural phase or Cradle to Gate Phase:

	Green	I	D	ry	Moisture	Ν	1	P2O5		K2O	Carbon Fixation		CO2	fixation
	kg/ha	kg/kg of Raw Jute fibre	kg/ha	kg/kg of Raw Jute fibre	%	kg/ha	kg/kg of Raw Jute fibre	kg/ha	kg/kg of Raw Jute fibre	kg/kg of Raw Jute fibre	kg/ha	kg/kg of Raw Jute fibre	kg/ha	kg/kg of Raw Jute fibre
Inputs														
Manure			6000	2000		30	0.01	9.375	0.00313	0.01438				
Fertiliser,						50	0.0167	25	0.00833	0.01667				
Total Input (Including manure)						80	0.0267	34.375	0.01146	0.03104				
leaves	6000		1473	0.491	75.45	44.2	0.0147	5.523	0.00184	0.0108				
Ribbon	20000		5742	1.914	71.29	24.4	0.0081	10.623	0.00354	0.03158				
Wood	24000		7920	2.64	67	16.6	0.0055	7.247	0.00242	0.0198				
Total Input (in terms of carbon and nutrient) Pesticide used : Pyrethroid Cypermethrin @2 gm/l in 750 I for 1 ha	50000	0.001	15135	5.045	69.73	85.2	0.0284	23.393	0.0078	0.06218	6205	2.068333	22755	7.585

Water consume	d at diffrernt												
stages													
		water (m3)/kg of raw jute											
Stages	water (m3)/ha	fibre											
Land	770	0.257											
preparation Sowing	0	0.257											
Growing,	0	0											
Thinning and													
weeding	4180	1.393											
Retting	421	0.14											
Total	5371	1.79											
Output			3000		12.8	0.0043	5.55	0.00185	0.0165	1230	0.41	4510	1.503333
Jute			5944	1.98133	12.5	0.0042	5.439	0.00181	0.01486	2437	0.812333	8937	2.979
Sticks			1473	0.491	44.2	0.0147	5.523	0.00184	0.0108	604	0.201333	2214	0.738
Leaves			2537	0.84567	10.8	0.0036	4.694	0.00156	0.01396	1040	0.346667	3815	1.271667
Ribbon			1953	0.651	4.1	0.0014	1.787	0.0006	0.00488	801	0.267	2937	0.979
Wood			95	0.03167						39	0.013	143	0.047667
COD			23	0.00767	0.92	0.0003	0.4	0.00013	0.00118	9	0.003	35	0.011667
TSS			110	0.03667						45	0.015	165	0.055
Biogas			15135	5.045	85.2	0.0284	23.393	0.0078	0.06218	6205	2.068333	22755	7.585
Total Jute													
Emission Agriculture					80	0.0267	34.375	0.01146	0.03104				
Input					85.2	0.0207	23.393	0.0078	0.06218				

Output					-5.22	- 0.0017	10.982	0.00366	- 0.03114		
Emissions					-5.22	0.0017	10.902	0.00300	0.03114		
Agriculture											
Emissions to											
soil due to											
pesticide											
(pyrethoid											
cypermethrion) activity	1.5	5E-04									
activity	1.0	5L-04									
Emissions		kg/kg of									
Retting		raw jute									
(considering		fibre									
effective											
emission)	mg/l										
COD	495	0.069									
BOD	172	0.024									
Phenolics	25	0.004									
KJN	100	0.014									
TAN TSS	187	0.026									
TVS	120 60	0.017									
TDS	187	0.008									
Phosphate	45	0.020									
Biogas,		0.000									
Methane											
(kg/ha)	54.9	0.018									
Biogas,											
Carbon											
dioxide (kg/ha)	53.8	0.018									
Biogas, Hydro sulphate											
(kg/ha)	1.1	4E-04									

Phase II: Gate to Gate Phase or Manufacturing Phase:

INPUT					
Sr. No.	Parameter	Total Quantity	Unit	Input per tonne of finished yarn produced and transported	Unit
	1Water consumption for preparation of applied emulsion	292.2655	tonne		tonne/tonne of finished yarn
	2Raw jute consumption (16% MR)	1000	tonne		tonne/tonne of finished yarn
	3Coal consumption for steam generation	0	tonne		tonne/tonne of finished yarn
	4Caddies consumption for steam generation	0	tonne		tonne/tonne of finished yarn
	5JBO consumption for preparation of applied emulsion	18.95652	tonne		tonne/tonne of finished yarn
	6Soap/ detergent for preparation of applied emulsion	1.410718	tonne		tonne/tonne of finished yarn
	7Polymer (Z 66)	0.634823	tonne		tonne/tonne of finished yarn

8Zycryl 88	4.143984	tonne	0.02038tonne/tonne of finished yarn
9Energy (Purchased Electricity from Grid with 80% thermal) (considering the power contribution from DG set during power failure as negligible)	273861.4	KwH	409.666KwH/tonne of finished yarn
10Woodent pellete for packing	11.86379	tonne	0.01775tonne/tonne of finished yarn
11Plastic sheet for packing	1.031634	tonne	0.00154tonne/tonne of finished yarn

OUTPUT				
Sr. No.		Total Quantity	Unit	
	1 Finished and packed Jute product	681.3941	tonne	

Emission

Sr. No.	Parameter	Total Quantity	Unit	Emission per tonne of finished Yarn produced and transported	Unit
Emission	to water				
1	Effluent treated (considering th effluent contribution from	e 0	KL		KL/ tonne of finished

	batching process only)				yarn
2	pH	6.5		NA	
3	BOD	0	Tonne	0	tonne/tonne of finished yarn
4	COD	0	Tonne	0	
5	TSS	0	Tonne	0	tonne/tonne of finished yarn
6	TDS	Not monitored	Tonne		
7	O&G	0	Tonne	0	tonne/tonne of finished yarn
8	Cr	BDL			
Solid w	aste generation				
1	Total jute waste (at different % MR)generated in the whole process	316.1151	Tonne	0.47287	tonne/tonne of finished yarn
2	Jute waste reused in other products (at Diff. %MR); mainly non export items(Other than Geo Textiles)	291.9951	Tonne	0.43679	tonne/tonne of finished yarn
3	Jute caddies and dust (out of total waste) with diff. MR % used in boiler	24.12	Tonne	0.03608	tonne/tonne of finished yarn
4	Coal ash	0	Tonne	0	tonne/tonne of finished yarn
Emissia					
	on to Air:				

					tonne/tonne of finished
1SPM	0]	Fonne	0	yarn
2RSPM	Not monitored]	Fonne		
					tonne/tonne of finished
3Sox	0	7	Fonne	0	yarn
					tonne/tonne of finished
4Nox	0	٦	Fonne	0	yarn
5VOC (FROM jbo)	Not monitored]	Fonne		
					tonne/tonne of finished
6CO2 (From fossil fuel)	0]	Fonne	0	yarn
					tonne/tonne of finished
7CO2 (From freight)	197.6588	1	Fonne		yarn transported
					tonne/tonne of finished
8CO2 (From purchased electricity)	332.2979	٦	Fonne	0.49708	yarn

Phase III: Gate to Grave Phase or Use and Disposal Phase:

For disposal into Landfill:

Inputs:			
	Parameter	Unit	Value
	Jute Yarn	tons	1.0000
	Water Used (total)	litre	0.0010
	Water: Unspecified Origin	litre	0.0010
	Oil (unspecified)	tons	0.028357

Output:			
Note: a: emi	ssion to air; s: emission to soil; w: emission	to water	•
Outputs:	(a) Ammonia (NH3)	g	0.019
	(a) Aromatic Hydrocarbons (unspecified)	g	0.000
	(a) Benzene (C6H6)	g	0.000
	(a) Carbon Dioxide (CO2, biomass)	g	0.2500
	(a) Carbon Monoxide (CO)	g	0.0826
	(a) Hydrocarbons	g	0.1030
	(a) Nitrogen Oxides (NOx as NO2)	g	0.0110
	(a) Nitrous Oxide (N2O)	g	0.0012
	(a) Particulates (unspecified)	g	0.0340
	(a) Sulphur Oxides (SOx as SO2)	g	0.080
	(s) Carbon (C)	g	0.2
	(s) Nitrogen (N)	g	0.06
	(s) Oils (unspecified)	g	0.00
	(s) Phosphorus (P)	g	0.00399
	(w) Ammonia (NH4+, NH3, as N)	g	0.0056
	(w) Aromatic Hydrocarbons (unspecified)	g	0.00022
	(w) BOD5 (Biochemical Oxygen Demand)	g	2.28E-0
	(w) COD (Chemical Oxygen Demand)	g	0.000738
	(w) Copper (Cu+, Cu++)	g	0.0000
	(w) Metals (unspecified)	g	0.00048
	(w) Nitrogenous Matter (unspecified, as N)	g	0.00053
	(w) Oils (unspecified)	g	0.00702
	(w) Phosphates (PO4 3-, HPO4, H2PO4-, H3PO4, as P)	g	0.004373
	(w) Salts (unspecified)	g	0.15
	(w) Suspended Matter (unspecified)	g	0.0163
	(w) Water: Chemically Polluted	litre	0.00002

For Incineration:

Inputs:			
-	Parameter	Unit	Value
	Jute Yarn	tons	1.0000
	Water Used (total)	litre	0.0010
	Water: Unspecified Origin	litre	0.0010
	Oil (unspecified)	tons	0.028357
Output:			
Note: a: emission to air; s: emission to soil; w: emission to water			
Outputs:	(a) Ammonia (NH3)	g	0.0191
	(a) Aromatic Hydrocarbons (unspecified)	g	0.0001
	(a) Benzene (C6H6)	g	0.0001
	(a) Carbon Dioxide (CO2, biomass)	g	0.2500
	(a) Carbon Monoxide (CO)	g	0.0826
	(a) Hydrocarbons (except methane)	g	0.1030
	(a) Nitrogen Oxides (NOx as NO2)	g	0.0110
	(a) Nitrous Oxide (N2O)	g	0.0012
	(a) Particulates (unspecified)	g	0.0340
	(a) Sulphur Oxides (SOx as SO2)	g	0.0800
	(w) Ammonia (NH4+, NH3, as N)	g	0.0056
	(w) Aromatic Hydrocarbons (unspecified)	g	0.000225
	(w) BOD5 (Biochemical Oxygen Demand)	g	2.28E-05
	(w) COD (Chemical Oxygen Demand)	g	0.000738
	(w) Copper (Cu+, Cu++)	g	0.00103
	(w) Metals (unspecified)	g	0.00168

(w) Nitrogenous Matter (unspecified, as N)	g	0.000539
(w) Oils (unspecified)	g	0.00702
(w) Phosphates (PO4 3-, HPO4, H2PO4-, H3PO4, as P)	g	0.004373
(w) Salts (unspecified)	g	0.153
(w) Suspended Matter (unspecified)	g	0.0163
(w) Water: Chemically Polluted	litre	0.00002
Energy	GJ	18.6

Life Cycle Inventory data for Hessian

PHASE I: Same as for Yarn

PHASE II:

INPUT							
Sr. No.	Parameter	Total Quantity	Unit	Input per tonne of finished hessian produced and transported	Unit		
1	Total water consumption for preparation of applied emulsion, sizing chemical and hydraulic press	136.5347037	tonne	1.810711746	tonne/tonne of finished Hessian		
2	Raw jute consumption (16% MR)	100	tonne	1.326191582	tonne/tonne of finished Hessian		
3	Coal consumption for steam generation	7.361785997	tonne	0.097631386	tonne/tonne of finished Hessian		
4	Caddies (Biomass) consumption for steam generation	9.202232496	tonne	0.122039233	tonne/tonne of finished Hessian		

5	unspecified oil (Jute Batching Oil)	1.6	tonne	0.021219065	tonne/tonne of finished Hessian
6	Soap/ detergent for preparation of applied emulsion	0.0096	tonne	0	tonne/tonne of finished Hessian
7	Starch uptake	0.63605831	tonne	0.008435352	tonne/tonne of finished Hessian
8	Gum	0	tonne	0	tonne/tonne of finished Hessian
9	Energy (Purchased Electricity from Grid) (considering the power contribution from DG set during power failure as negligible)	33701.85565	KwH	446.9511724	KwH/tonne of finished Hessian
10	Pack sheet and hand swing thread	0.199481182	tonne	0.002645503	tonne/tonne of finished Hessian
11	Hoofs and buckles and pins	0.598443547	tonne	0.007936508	tonne/tonne of finished Hessian

OUTPUT				
Sr. No.	Parameter	Total Quantity	Unit	
1	Finished and packed Jute product	76.2018116	tonne	

Sr. No.	Parameter	Total Quantity	Unit	Emission per	Unit
				tonne of	
				finished	
				hessian	
				produced and	
				transported	
Emission to water:NA					

1	Effluent treated (considering effluent contribution from bat process only)		KL	0	KL/tonne of finished Hessian
2	pН	6.5		NA	
3	BOD	0	Tonne	0.00000	tonne/tonne of finished Hessian
4	COD	0	Tonne	0.0000	
5	TSS	0	Tonne	0.00	tonne/tonne of finished Hessian
6	TDS	Not monitored	Tonne		
7	O&G	0	Tonne	0.00	tonne/tonne of finished Hessian
8	Cr	BDL			

Solid waste generation				
1	Total jute waste (at different % MR)generated in the whole process	23.96637946	Tonne	 tonne/tonne of finished Hessian
2	Jute waste reused in other products (at Diff. %MR); mainly non export items(Other than Geo Textiles)	20.71598528	Tonne	 tonne/tonne of finished Hessian
3	Jute caddies and dust (out of total waste) with diff. MR % used in boiler	3.250394183	Tonne	tonne/tonne of finished Hessian
4	Coal ash	2.208535799	Tonne	tonne/tonne of finished Hessian
Emission to Air :				
	SPM RSPM	0.769094633 Not monitored		tonne/tonne of finished Hessian

Sox	0.39814654Tonne	tonne/tonne of 0.005280186finished Hessian
Nox	0.137520232Tonne	tonne/tonne of 0.001823782finished Hessian
VOC (FROM jbo)	Not monitored Tonne	
CO2 (From fossil fuel)	14.72357199Tonne	tonne/tonne of 0.195262772finished Hessian
CO2 (From freight)	21.8731595Tonne	tonne/tonne of finished Hessian 0.29008transported
CO2 (From purchased electricity)	40.8931576Tonne	tonne/tonne of 0.542321614finished Hessian

For disposal into Landfill:

Inputs:			
	Parameter	Unit	Value
	Jute Hessian	tons	1.0000
	Water Used (total)	litre	0.0010
	Water: Unspecified Origin	litre	0.0010
	Oil (unspecified)	tons	0.0212
Output:			
Note: a:			

emission			
to air; s:			
emission			
to soil; w:			
emission			
to water			
Outputs:	(a) Ammonia (NH3)	g	0.019
	(a) Aromatic Hydrocarbons (unspecified)	g	0.000
	(a) Benzene (C6H6)	g	0.000
	(a) Carbon Dioxide (CO2, biomass)	g	0.2500
	(a) Carbon Monoxide (CO)	g	0.0826
	(a) Hydrocarbons	g	0.1030
	(a) Nitrogen Oxides (NOx as NO2)	g	0.0110
	(a) Nitrous Oxide (N2O)	g	0.0012
	(a) Particulates (unspecified)	g	0.0340
	(a) Sulphur Oxides (SOx as SO2)	g	0.0800
	(s) Carbon (C)	g	0.2
	(s) Nitrogen (N)	g	0.06
	(s) Oils (unspecified)	g	0.00
	(s) Phosphorus (P)	g	0.00399
	(w) Ammonia (NH4+, NH3, as N)	g	0.0056
	(w) Aromatic Hydrocarbons (unspecified)	g	0.00022
	(w) BOD5 (Biochemical Oxygen Demand)	g	2.28E-0
	(w) COD (Chemical Oxygen Demand)	g	0.000738
	(w) Copper (Cu+, Cu++)	g	0.0000
	(w) Metals (unspecified)	g	0.00048
	(w) Nitrogenous Matter (unspecified, as N)	g	0.000539
	(w) Oils (unspecified)	g	0.00702
	(w) Phosphates (PO4 3-, HPO4, H2PO4-, H3PO4, as P)	g	0.004373
	(w) Salts (unspecified)	g	0.15
	(w) Suspended Matter (unspecified)	g	0.0163
	(w) Water: Chemically Polluted	litre	0.00002

For disposal through Incinerator:

Inputs:			
	Parameter	Unit	Value
	Jute Hessian	tons	1.0000
	Water Used (total)		0.0010
	Water: Unspecified Origin	litre	0.0010
	Oil (unspecified)	tons	0.0212
Output:			
Note: a: emission			
to air; s: emission			
to soil; w:			
emission			
to water			
Outputs:	(a) Ammonia (NH3)	g	0.0191
	(a) Aromatic Hydrocarbons (unspecified)	g	0.0001
	(a) Benzene (C6H6)	g	0.0001
	(a) Carbon Dioxide (CO2, biomass)	g	0.2500
	(a) Carbon Monoxide (CO)	g	0.0826
	(a) Hydrocarbons (except methane)	g	0.1030
	(a) Nitrogen Oxides (NOx as NO2)	g	0.0110
	(a) Nitrous Oxide (N2O)	g	0.0012
	(a) Particulates (unspecified)	g	0.0340
	(a) Sulphur Oxides (SOx as SO2)	g	0.0800
	(w) Ammonia (NH4+, NH3, as N)	g	0.0056
	(w) Aromatic Hydrocarbons (unspecified)	g	0.000225
	(w) BOD5 (Biochemical Oxygen Demand)	g	2.28E-05

(w) COD (Chemical Oxygen Demand)	g	0.000738
(w) Copper (Cu+, Cu++)	g	0.00103
(w) Metals (unspecified)	g	0.00168
(w) Nitrogenous Matter (unspecified, as N)	g	0.000539
(w) Oils (unspecified)	g	0.00702
(w) Phosphates (PO4 3-, HPO4, H2PO4-, H3PO4, as P)	g	0.004373
(w) Salts (unspecified)	g	0.153
(w) Suspended Matter (unspecified)	g	0.0163
(w) Water: Chemically Polluted	litre	0.00002
Energy	GJ	18.6

Life Cycle Inventory data for Hydrocarbon Free Jute bag

PHASE I: SAME AS FOR YARN

PHASE II:

INPUT					
Sr. No.	Parameter	Total Quantity	Unit	Input per tonne of finished hessian produced and transported	Unit
1	Water consumption for preparation of applied emulsion and other unit process including beaming/ bailing & packing etc.	19.73108	tonne	0.243768917	tonne/tonne of finished F.G. Jute bag
2	Raw jute consumption (16% MR)	100	tonne	1.235456339	tonne/tonne of finished F.G. Jute bag

3	Coal consumption for steam generation	0	tonne	0	tonne/tonne of finished F.G. Jute bag
4	Caddies consumption for steam generation	0	tonne	0	tonne/tonne of finished F.G. Jute bag
5	RBO consumption for preparation of applied emulsion	1.183188	tonne	0.014617777	tonne/tonne of finished F.G. Jute bag
6	Soap/ detergent for preparation of applied emulsion	0.013311	tonne	0.00016445	tonne/tonne of finished F.G. Jute bag
7	Zycril – 66	0	tonne	0	tonne/tonne of finished F.G. Jute bag
8	ME4 (SOAP)	0	tonne	0	tonne/tonne of finished F.G. Jute bag
9	Starch	0	tonne	0	tonne/tonne of finished F.G. Jute bag
10	Gum	0	tonne	0	tonne/tonne of finished F.G. Jute bag
11	Energy (Purchased Electricity from W.B. Grid) (considering the power contribution from DG set during power failure as negligible)	29326.45	КwH	362.3154914	KwH/tonne of finished F.G. Jute bag

Hoofs and buckles and pins @ 3 kg kg/ bale	0.793547	tonne	tonne/tonne of finished F.G. Jute bag
Hydrocarbon Free packing hessian @ 2 kg per pack	0.529031	tonne	tonne/tonne of finished F.G. Jute bag

OUTPUT	OUTPUT						
Sr. No.	Parameter	Total	Unit				
		Quantity					
	1 Finished and packed Jute produc	t 82.26433	Tons				
Emission							

Sr. No.	Parameter	Total Quantity	Unit	Emission pe tonne of finished hessian produced and transported	rUnit
Emission to wa	ater: NA				
1	Effluent treated	0	KL	0	KL/ tonne of finished F.G. Jute bag
2	рН	NA		NA	
3	BOD	0	Tonne	0	tonne/tonne of finished F.G. Jute bag
4	COD	0	Tonne	0	
5	TSS	0	Tonne	0.00	tonne/tonne of finished F.G. Jute bag
6	TDS	Not monitor	edTonne		
7	O&G	0	Tonne	0.00	tonne/tonne of finished F.G. Jute bag

8	Cr	BDL			
Solid waste generation	า				
	Total jute waste (at different % MR)generated in the whole process	18.40142	Tonne	0.227341467	tonne/tonne of finished F.G. Jute bag
	Jute waste reused in other products (at Diff. %MR); mainly non export items(Other than Geo Textiles)	15.32203	Tonne	0.189296989	tonne/tonne of finished F.G. Jute bag
	Jute caddies and dust (out of total waste) with diff. MR % used in boiler	3.079387	Tonne	0.038044478	tonne/tonne of finished F.G. Jute bag
	Coal ash	0	Tonne	0	tonne/tonne of finished F.G. Jute bag
Emission to Air					tenne /tenne of finished E.O.
	SPM	0	Tonne	C	tonne/tonne of finished F.G. Jute bag
	RSPM	Not monitored	Tonne		
	Sox	0	Tonne	C	tonne/tonne of finished F.G. Jute bag
	Nox	0	Tonne	C	tonne/tonne of finished F.G. Jute bag
	VOC (FROM jbo)	Not monitored	Tonne		
	CO2 (From fossil fuel)	0	Tonne	C	tonne/tonne of finished F.G. Jute bag

		tonne/tonne of finished F.G.
CO2 (From freight)	23.47958Tonne	0.29008Jute bag
		tonne/tonne of finished F.G.
CO2 (From purchased elec	tricity) 35.58413Tonne	0.439626371Jute bag

DISPOSAL INTO LANDFILL:

Inputs:			
-	Parameter	Unit	Value
	FGJB	tons	1.0000
	Water Used (total)		0.0010
Output:			
Note: a: emission to air; s: emission to soil; w: emission to water			
Outputs:	(a) Ammonia (NH3)	g	0.0191
	(a) Carbon Dioxide (CO2, biomass)	g	0.2500
	(a) Carbon Monoxide (CO)	g	0.0826
	(a) Hydrocarbons	g	0.1030
	(a) Nitrogen Oxides (NOx as NO2)	g	0.0110
	(a) Nitrous Oxide (N2O)	g	0.0012
	(a) Particulates (unspecified)	g	0.0340
	(a) Sulphur Oxides (SOx as SO2)	g	0.0800
	(s) Carbon (C)	g	0.2
	(s) Nitrogen (N)	g	0.065
	(s) Phosphorus (P)	g	0.00399

(w) Ammonia (NH4+, NH3, as N)	g	0.0056
(w) BOD5 (Biochemical Oxygen Demand)	g	2.28E-05
(w) COD (Chemical Oxygen Demand)	g	0.000738
(w) Nitrogenous Matter (unspecified, as N)	g	0.000539
(w) Phosphates (PO4 3-, HPO4, H2PO4-, H3PO4, as P)	g	0.0043726
(w) Salts (unspecified)	g	0.153
(w) Suspended Matter (unspecified)	g	0.0163

DISPOSAL THROUGH INCINERATOR:

Inputs:			
	Parameter	Unit	Value
	FGJB	tons	1.0000
	Water Used (total)	litre	0.0010
Output:			
Note: a: emission			
to air; s: emission			
to soil; w:			
emission to water			
Outputs:	(a) Ammonia (NH3)	g	0.0191
	(a) Benzene (C6H6)	g	0.0001
	(a) Carbon Dioxide (CO2, biomass)	g	0.2500
	(a) Carbon Monoxide (CO)	g	0.0826
	(a) Hydrocarbons	g	0.1030
	(a) Nitrogen Oxides (NOx as NO2)	g	0.0110
	(a) Nitrous Oxide (N2O)	g	0.0012
	(a) Particulates (unspecified)	g	0.0340
	(a) Sulphur Oxides (SOx as SO2)	g	0.0800
	(w) Ammonia (NH4+, NH3, as N)	g	0.0056

(w) BOD5 (Biochemical Oxygen Demand)	g	0.0000228
(w) COD (Chemical Oxygen Demand)	g	0.000738
(w) Nitrogenous Matter (unspecified, as N)	g	0.000539
(w) Phosphates (PO4 3-, HPO4, H2PO4-, H3PO4, as P)	g	0.0043726
(w) Salts (unspecified)	g	0.153
(w) Suspended Matter (unspecified)	g	0.0163
Energy	GJ	18.6

Life Cycle Inventory data for Floor Covering

PHASE I: SAME AS FOR YARN

PHASE II:

INPUT	•				
	Parameter	Total Quantity	Unit	Input per tonne of finished Floor covering produced and transporte d	Unit
1	Water consumption	15.05498	tonne	0.21211777 7	tonne/tonne of finished Floor covering
2	Raw jute consumption (16% MCR)	100	tonne	1.40895423	tonne/tonne of finished Floor covering
3	Coal consumption for steam generation	C	tonne	0	tonne/tonne of finished Floor covering
	Caddies consumption for steam generation	C	tonne	0	tonne/tonne of finished Floor covering
4	JBO	1.394803	tonne	0.01965213 6	tonne/tonne of finished Floor covering

!	5 <mark>Soap</mark>		0.0084212	tonne	0.00011865	tonne/tonne of finished Floor covering
(6Starch		(tonne	0	tonne/tonne of finished Floor covering
	7Gum		(tonne	0	tonne/tonne of finished Floor covering
8	8Energy	(Purchased Electricity from Grid)	39676.456	КwН	559.023103	KwH/tonne
OUTF						
Sr. No.	Param	eter	Total Quantity	Unit		
	1 Finishe	d and packed Jute product	80.486792	tonne		
Emis	sion					
Sr. No	0.	Parameter	Total Quantity	Unit	Emission per tonne of finished Floor covering produced and transporte d	Unit
Emiss water	sion to · (NA, idering					
		Effluent treated Ph		KL	0	KL/ tonne of finished Floor covering
		BOD	() Tonne	0	tonne/tonne of finished Floor covering

	СОД	0Тс	onne	0	
	TOO			0	terre/terre of finished Floor severing
	TSS TDS		onne onne	0	tonne/tonne of finished Floor covering
		010	JIIIE	0	
	O&G	0Тс	onne	0	tonne/tonne of finished Floor covering
Solid waste generation					
	Total Jute waste including caddies and dust	28.193509Tc	onne	0.39723363	tonne/tonne of finished Floor covering
		20.10000010	01110	0.33065844	
	Recycled Jute waste	23.468359Tc	onne		tonne/tonne of finished Floor covering
	Jute caddies and dust, input to boiler (including dropage)	4.7251494Tc	onne	0.06657519 3	tonne/tonne of finished Floor covering
	Coal ash	0Тс	onne	0	tonne/tonne of finished Floor covering
Emission to Air					
	SPM	0Тс	onne	0	tonne/tonne of finished Floor covering
	RSPM	0Тс	onne	0	tonne/tonne of finished Floor covering
	SOx	0Тс	onne	0	tonne/tonne of finished Floor covering
	NOx	0Tc	onne	0	tonne/tonne of finished Floor covering
	VOC (FROM jbo)	0Тс	onne	0	tonne/tonne of finished Floor covering
	CO2 (From fossil fuel)	0Тс	onne		tonne/tonne of finished Floor covering
	CO2 (From freight)	20.58832Tc	onne		tonne/tonne of finished Floor covering Transported

		0.67830745
CO2 (From purchased electricity)	48.142618Tonne	3tonne/tonne of finished Floor covering

FOR DISPOSAL INTO LANDFILL

Inputs:			
	Parameter	Unit	Value
	Jute Floor covering	tons	1.0000
	Water Used (total)	litre	0.0010
	Water: Unspecified Origin	litre	0.0010
	Oil (unspecified)	tons	0.0195
Output:			
Note: a: e	mission to air; s: emission to soil; w: emission to	water	
Outputs:	(a) Ammonia (NH3)	g	0.0191
	(a) Aromatic Hydrocarbons (unspecified)	g	0.0001
	(a) Benzene (C6H6)	g	0.0001
	(a) Carbon Dioxide (CO2, biomass)	g	0.2500
	(a) Carbon Monoxide (CO)	g	0.0826
	(a) Hydrocarbons	g	0.1030
	(a) Nitrogen Oxides (NOx as NO2)	g	0.0110
	(a) Nitrous Oxide (N2O)	g	0.0012
	(a) Particulates (unspecified)	g	0.0340

(a) Sulphur Oxides (SOx as SO2)	g	0.0800
(s) Carbon (C)	g	0.2
(s) Nitrogen (N)	g	0.065
(s) Oils (unspecified)	g	0.001
(s) Phosphorus (P)	g	0.00399
(w) Ammonia (NH4+, NH3, as N)	g	0.0056
(w) Aromatic Hydrocarbons (unspecified)	g	0.000225
(w) BOD5 (Biochemical Oxygen Demand)	g	2.28E-05
(w) COD (Chemical Oxygen Demand)	g	0.000738
(w) Copper (Cu+, Cu++)	g	0.00003
(w) Metals (unspecified)	g	0.00048
(w) Nitrogenous Matter (unspecified, as N)	g	0.000539
(w) Oils (unspecified)	g	0.00702
(w) Phosphates (PO4 3-, HPO4, H2PO4-, H3PO4, as P)	g	0.004373
(w) Salts (unspecified)	g	0.153
(w) Suspended Matter (unspecified)	g	0.0163
(w) Water: Chemically Polluted	litre	0.00002

DISPOSAL THROUGH INCINERATOR

Inputs:			
	Parameter	Unit	Value
	Jute Floor covering	tons	1.0000
	Water Used (total)	litre	0.0010
	Water: Unspecified Origin	litre	0.0010
	Oil (unspecified)	tons	0.0195
Output:			
Note: a:	emission to air; s: emission to soil; w: emission t	to water	

Outputs:(a) Ammonia (NH3)	g	0.0191
(a) Aromatic Hydrocarbons (unspecified)	g	0.0001
(a) Benzene (C6H6)	g	0.0001
(a) Carbon Dioxide (CO2, biomass)	g	0.2500
(a) Carbon Monoxide (CO)	g	0.0826
(a) Hydrocarbons (except methane)	g	0.1030
(a) Nitrogen Oxides (NOx as NO2)	g	0.0110
(a) Nitrous Oxide (N2O)	g	0.0012
(a) Particulates (unspecified)	g	0.0340
(a) Sulphur Oxides (SOx as SO2)	g	0.0800
(w) Ammonia (NH4+, NH3, as N)	g	0.0056
(w) Aromatic Hydrocarbons (unspecified)	g	0.000225
(w) BOD5 (Biochemical Oxygen Demand)	g	2.28E-05
(w) COD (Chemical Oxygen Demand)	g	0.000738
(w) Copper (Cu+, Cu++)	g	0.00103
(w) Metals (unspecified)	g	0.00168
(w) Nitrogenous Matter (unspecified, as N)	g	0.000539
(w) Oils (unspecified)	g	0.00702
(w) Phosphates (PO4 3-, HPO4, H2PO4-, H3PO4, as P)	g	0.004373
(w) Salts (unspecified)	g	0.153
(w) Suspended Matter (unspecified)	g	0.0163
(w) Water: Chemically Polluted	litre	0.00002
Energy	GJ	18.6

Life Cycle Inventory data for Jute Geotextiles:

Phase I: Same as for Yarn

Phase II:

FOR JUTE GEOTEXTILES (TREATED)

INPUT					
Sr. No.	for 2.8485 tonnes of finished soil saver packed in required no.s of bales	Quantity	Unit	Input per tonne of finished Geo textile produced and transported	Unit
1	Water consumption	105.696052	tonne	0.436112361	Tonne per tonne of finished geotextile
2	Root Cutting (15% MR)	100	tonne	0.412609886	Tonne per tonne of finished geotextile
	Mill waste (20% MR)	128.5	tonne	0.530203703	Tonne per tonne of finished geotextile

3	Coal consumption for steam applied in the whole process	0	tonne	Ο	Tonne per tonne of finished geotextile
4	JBO	4.85565801	tonne	0.020034925	Tonne per tonne of finished geotextile
5	Non ionic detergent	0.02931636	tonne	0.000120962	Tonne per tonne of finished geotextile
6	Starch	0	tonne	0	Tonne per tonne of finished geotextile
7	Gum	0	tonne	0	Tonne per tonne of finished geotextile
8	Cu in Tow	2.57	tonne	0.010604074	Tonne per tonne of finished geotextile
9	Borax in tow	4.626	tonne	0.019087333	Tonne per tonne of finished geotextile
10	DAP in Tow	2.12025	tonne	0.008748361	Tonne per tonne of finished geotextile
11	Mono sodium Phosphate in Tow	3.1611	tonne	0.013043011	Tonne per tonne of finished geotextile
12	Boric acid in tow	3.084	tonne	0.012724889	Tonne per tonne of finished geotextile

13	E	Energy	21848.9168	Kwh	90.15079054	kwh per tonne of finished geotextile
OUTPUT				b b b c c c c c c c c c c		
Sr. No.	Parameter		Total Quantity	Unit		
	Finished and 1product	packed Jute	242.3596	8tonnes		
Emission			_			
Sr. No.	for 2.8485 to finished soil in required n	saver packed	Quantity	Unit	Emission per tonne of finished geo textile produced and transported	Unit
Emission to water						
1	WASTEWAT	ER	0	KL	0	Tonne per tonne of finished geotextile
	BOD		0	tonne	0	Tonne per tonne of finished geotextile
	COD		0	tonne	0	Tonne per tonne of finished geotextile
	TSS		0	tonne	0	Tonne per tonne of finished geotextile

	TDS	0	tonne	0	Tonne per tonne of finished geotextile
Solid waste generation					
	Total jute waste (at different % MR)generated in the whole process	8.55556596	tonne	0.035301111	Tonne per tonne of finished geotextile
	Waste reused in the same product.	8.55556596	tonne	0.035301111	Tonne per tonne of finished geotextile
	Jute caddies and dust, input to boiler	0	tonne		Tonne per tonne of finished geotextile
	Coal ash	0	tonne		
Emission to Air					
	SPM	0	tonne	0	Tonne per tonne of finished geotextile
	RSPM	0	tonne	0	Tonne per tonne of finished geotextile
	Sox	0	tonne	0	Tonne per tonne of finished geotextile
	Nox	0	tonne	0	Tonne per tonne of finished geotextile

VOC (FROM jbo)	0	tonne	0	Tonne per tonne of finished geotextile
CO2 (From fossil fuel)	0	tonne	0	Tonne per tonne of finished geotextile
CO2 (From freight)		tonne	0.301641901	Tonne per tonne of finished geotextile
	73.105834	6		
CO2 (From purchased electricity used only in the process)	23.7060747	tonne of CO2	0.097813608	Tonne per tonne of finished geotextile

FOR JUTE GEOTEXTILES (NON-WOVEN)

INPUT Sr. No.	Total Quantity for production of above quantity of finished goods	Input per tonne of finished feltproduced and transported	Unit

1	Water consumption for preparation of applied emulsion	192.5144	tonne	0.191956117	tonne/tonne of finished felt
2	Raw jute (root cuttings) consumption (16% MR)	1070	tonne	5.255778808	Do
3	Coal consumption for steam generation	0	tonne	0	Do
4	Caddies consumption for steam generation	0	tonne	0	Do
5	JBO used	21.4	tonne	0.021337941	Do
6	Soap/ detergent used	0.0856	tonne	0.000420462	Do
7	Starch	0	tonne	0	Do
8	Gum	0	tonne	0	Do
9	Energy consumed	456807.507	KwH	455.4827851	KwH/tonne of finished felt
10	Paper core @ of 3.5 kg/role	33.4302797	tonne	0.033333333	tonne/tonne of finished felt
11	Plastic sheet @ 0.5kg/ role	4.77575424	tonne	0.004761905	tonne/tonne of finished felt

OUTPUT					
Sr. No.	Parameter	Total Quantity	Unit		
	Finished and				
	packed Jute				
1	product	1041.11443	tonne		

Sr. No.	Parameter	Total Quantity for production of above quantity of finished goods		Emission tonne of f hessian produced transporte	inished and	Unit
	sion to water: NA (as there	no process eff	luent gen	erated and	l discha	arged during the
prod	uction process)					
	Volume of process effluent				KL/ tonr	ne of finished felt
-	Itreated		KL	0		
2	2рН	NA		NA		
					tonne/to	onne of finished felt
3	BOD	0	Tonne	0		
					tonne/to	onne of finished felt
	1COD	C	Tonne	0	// .	
			-		tonne/to	onne of finished felt
	TSS	U	Tonne	0	+	onne of finished felt
		Not monitored	Tanna	Not	ionne/ic	onne of finished feit
	TDS	Not monitored	Tonne	monitored	tonne/to	onne of finished felt
-	7O&G		Tonne	0		
8	Cr	BDL	TOTILE	BDL		
Solid				552		
wast						
е						
gene						
ratio						
n						

	Jute waste including caddies and dust etc. generated at different unit process	94.695	Tonne	0.094420 389	tonne/tonne of finished felt
	Part of Waste (from selection process) reused in other products		Tonne	0	tonne/tonne of finished felt
	Dust generated - dumped on ground	25.68	Tonne	0.025605 529	tonne/tonne of finished felt
	Part of Waste (from other than selection process) recycled back in the same product	69.015	Tonne	0.338997 733	tonne/tonne of finished felt
	Coal ash	159.537741	tonne	0.159075	
Emis sion to Air :					
1	SPM	0.82657242	Tonne	0.000824 175	tonne/tonne of finished felt
2	RSPM	Not monitored	Tonne	Not monitored	
3	SOx	0.45157935	Tonne	0.000450 27	tonne/tonne of finished felt
4	NOx	Not monitored	Tonne	Not	tonne/tonne of finished felt

5	VOC (FROM jbo)	Not monitored	Tonne		
6	CO2 (From fossil fuel) - for own power generation	54.8381424	Tonne	0.054679 114	
					tonne/tonne of finished felt
7	CO2 (From freight)	302.006472	Tonne		tonne/tonne of finished felt transported
8	CO2 (From purchased electricity)	0	Tonne	0	tonne/tonne of finished felt

FOR PHASE IIII:

Inputs:			
	Parameter	Unit	Value
	Jute GEOTEXTILES	Tons	1.0000
	Water Used (total)	Litre	0.0010
	Water: Unspecified Origin	Litre	0.0010
	Oil (unspecified)	Tons	0.0212
Output:			
Note: a:	emission to air; s: emission to soil; w: emission to wa	ter	
Outputs:	(a) Ammonia (NH3)	G	0.0191
	(a) Aromatic Hydrocarbons (unspecified)	G	0.0001
	(a) Benzene (C6H6)	G	0.0001
	(a) Carbon Dioxide (CO2, biomass)	G	0.2500
	(a) Carbon Monoxide (CO)	G	0.0826
	(a) Hydrocarbons	G	0.1030

(a) Nitrogen Oxides (NOx as NO2)	G	0.0110
(a) Nitrous Oxide (N2O)	G	0.0012
(a) Particulates (unspecified)	G	0.0340
(a) Sulphur Oxides (SOx as SO2)	G	0.0800
(s) Carbon (C)	G	0.2
(s) Nitrogen (N)	G	0.065
(s) Oils (unspecified)	G	0.001
(s) Phosphorus (P)	G	0.00399
(w) Ammonia (NH4+, NH3, as N)	G	0.0056
(w) Aromatic Hydrocarbons (unspecified)	G	0.000225
(w) BOD5 (Biochemical Oxygen Demand)	G	2.28E-05
(w) COD (Chemical Oxygen Demand)	G	0.000738
(w) Copper (Cu+, Cu++)	G	96
(w) Metals (unspecified)	G	0.00048
(w) Nitrogenous Matter (unspecified, as N)	G	0.000539
(w) Oils (unspecified)	G	0.00702
(w) Phosphates (PO4 3-, HPO4, H2PO4-, H3PO4, as F	')G	0.004373
(w) Salts (unspecified)	G	0.153
(w) Suspended Matter (unspecified)	G	0.0163
(w) Water: Chemically Polluted	litre	0.00068

Life Cycle Inventory data for Jute Shopping bag:

Phase I: Same as for Yarn

Phase II:

INPUT						
Sr. No.	Parameter	Total Quantity	Unit	Input per tonne of finished hessian produced and transported	Unit	
	1 Total water consumption for preparation of applied emulsion, sizing chemical and hydraulic press	136.5347037	tonne		tonne/tonne of finished Hessian	
	2Raw jute consumption (16% MR)	100	tonne		tonne/tonne of finished Hessian	

3Coal consumption for steam generation	7.361785997tonne	0.097631tonne/tonne of finished Hessian
4Caddies (Biomass) consumption	on 9.202232496tonne	0.122039tonne/tonne of finished Hessian
5unspecified oil (Jute Batching C	Dil) 1.6tonne	0.021219tonne/tonne of finished Hessian
6Soap/ detergent for preparation applied emulsion	n of 0.0096tonne	0tonne/tonne of finished Hessian
7Starch uptake	0.63605831tonne	0.008435tonne/tonne of finished Hessian
8Gum	0tonne	0 <mark>tonne/tonne of</mark> finished Hessian
9Energy (Purchased Electricity from Grid) (considering the power contribution from DG set during power failure as negligib	-	446.9512KwH/tonne of finished Hessian

	ack sheet and hand swing read	0.199481182	tonne	tonne/tonne of finished Hessian
11Hc	oofs and buckles and pins	0.598443547	tonne	tonne/tonne of finished Hessian

OUTPUT				
Sr. No.	Parameter	Total Quantity	Unit	
	Finished and packed Jute product	76.2018116	tonne	

Sr. No.	Parameter	Total Quantity		Emission per tonne of finished hessian produced and transported	Unit
Emissio n to water:NA					
1	Effluent treated (considering the effluent contribution from batching process only)		KL	C	KL/tonne of finished Hessian

2	рН	6.5		NA	
3	BOD	0	Tonne		tonne/tonne of finished Hessian
4	COD	0	Tonne	0.0000	
	TSS		Tonne		tonne/tonne of finished Hessian
6	TDS	Not monitored	Tonne		
7	O&G	0	Tonne		tonne/tonne of finished Hessian
8	Cr	BDL			

Solid waste generati on				
	Total jute waste (at different % MR)generated in the whole process	23.96637946	Tonne	 tonne/tonne of finished Hessian
	Jute waste reused in other products (at Diff. %MR); mainly non export items(Other than Geo Textiles)	20.71598528	Tonne	tonne/tonne of finished Hessian

	Jute caddies and dust (out of total waste) with diff. MR % used in boiler	3.250394183	Tonne	tonne/tonne of finished Hessian
2	Coal ash	2.208535799	Tonne	tonne/tonne of finished Hessian
Emissio n to Air from Stack:				
	SPM	0.769094633	Tonne	tonne/tonne of finished Hessian
	RSPM	Not monitored	Tonne	
	Sox	0.39814654	Tonne	tonne/tonne of finished Hessian
	Nox	0.137520232	Tonne	 tonne/tonne of finished Hessian
	VOC (FROM jbo)	Not monitored	Tonne	
	CO2 (From fossil fuel)	14.72357199	Tonne	tonne/tonne of finished Hessian

CO2 (From purchased electricity)	40.8931576	Tonne	tonne/tonne of finished Hessian

Inventory for manufacturing of shopping bag

Total Hessian consumption (with
13% MR)2.31tonneTotal Develoption of Finished0.007400005

Total Production of Finished2.697429695tonneShopping bags

δr. No.	Parameter	Total Quantity	Unit	Input per tonne of finished Shopping bag produced and transported	Unit
	1Water consumption	47.96	tonne		tonne/tonne of finished Shopping bag

2Hessian consumption (13% MCR)	2.31tonne	0.856371tonne/tonne of finished Shopping bag
3Sream requirement	7.982420339tonne	2.959269tonne/tonne of finished Shopping bag
4Coal consumption for steam generation	Otonne	0tonne/tonne of finished Shopping bag
5Caddies consumption for steam generation	Otonne	0tonne/tonne of finished Shopping bag
6FO consumption	0.9735tonne	0.360899tonne/tonne of finished Shopping bag
7H2O2	0.1386tonne	0.051382tonne/tonne of finished Shopping bag

8Soap	0.008197035tonne	0.003039tonne/tonne of finished Shopping bag
9Sodium silicate	0.1848tonne	0.06851tonne/tonne of finished Shopping bag
10Caustic Soda	0.03696tonne	0.013702tonne/tonne of finished Shopping bag
11Acetic acid	0.0231tonne	0.008564 <mark>tonne/tonne of</mark> finished Shopping bag
12tinapol/Blueton	0.017325tonne	0.006423tonne/tonne of finished Shopping bag
13DBS(labeling agent	0.00231tonne	0.000856tonne/tonne of finished Shopping bag

14Dye	0.0462tonne	0.017127tonne/tonne of finished Shopping bag
15Ciba Fix	0.14214442tonne	0.052696tonne/tonne of finished Shopping bag
16Mineral Turpentile oil	0.165tonne	0.061169tonne/tonne of finished Shopping bag
17Diamonium Phosphate	0.0044tonne	0.001631tonne/tonne of finished Shopping bag
18Urea	0.0044tonne	0.001631tonne/tonne of finished Shopping bag
19Fixer	0.0022tonne	0.000816tonne/tonne of finished Shopping bag

20LDP I	Polythene granules	0.594	tonne		tonne/tonne of finished Shopping bag
21Enerç	У	11671.23575	KwH	4326.799	KwH/tonne

OUTPUT				
Sr. No.	Parameter	Total Quantity	Unit	
1	Finished and packed Jute product	2.69743	tonne	

Sr. No.	Parameter	Total Quantity	Unit	Emission per tonne of finished hessian produced and transported	Unit
Emission	to water				
	1Effluent treated	47.96	KL		KL/ tonne of finished Floor covering
	PH	6	ò	8	3

			tonne/tonne of finished Floor	
BOD	0.0014388	Tonne	0.000533covering	
COD	0.016786	Tonne	tonne/tonne of finished Floor 0.006223covering	
TSS	Not monitored	Tonne	0	
TDS	Not monitored	Tonne	0	
O&G	0.0004796	Tonne	tonne/tonne of finished Floor 0.000178covering	

Solid waste generation			
Recycled Jute waste	1.05688	Tonne	tonne/tonne of finished Floor covering
Jute caddies and dust, input to boiler (including dropage)	0	Tonne	tonne/tonne of finished Floor covering

Coal ash		0Tonne	tonne/tonne of finished Floor 0covering
Emission to Air from			
SPM	0Tonne		tonne/tonne of finished 0Floor covering
RSPM	0Tonne		tonne/tonne of finished 0Floor covering
Sox	0Tonne		tonne/tonne of finished 0Floor covering
NOx	0Tonne		tonne/tonne of finished 0Floor covering
VOC	0.01287Tonne	0.0	tonne/tonne of finished 04772Floor covering

LOSS TO AIR (75%OF Printing Paste as solvent),	Tonne	tonne/tonne of finished Floor covering
CO2 (From fossil fuel)	0.6345	Tonne	tonne/tonne of finished Floor covering
CO2 (From	20 50024050	Tanna	tonne/tonne of finished
freight) CO2 (From purchased electricity)	<u>20.58831958</u> 48.14261794		Floor covering Transported tonne/tonne of finished Floor covering

DISPOSAL INTO LANDFILL:

Inputs:			
	Parameter	Unit	Value
	Jute Shopping bag	tons	1.0000
	Water Used (total)	litre	0.0010
	Water: Unspecified Origin	litre	0.0010
Output:			
	nission to air; s: emission to	soil; w: en	nission to
water		~	0.0101
Outputs:	(a) Ammonia (NH3)	g	0.0191
	(a) Aromatic Hydrocarbons (unspecified)	g	0.0001
	(a) Benzene (C6H6)	g	0.0001
	(a) Carbon Dioxide (CO2, biomass)	g	0.2500
	(a) Carbon Monoxide (CO)	g	0.0826
	(a)Acetic acid	g	0.0025
	(a)Aldehyde (unspecified)	g	0.0013
	(a) Hydrocarbons	g	0.1030
	(a) Nitrogen Oxides (NOx as NO2)	g	0.0110
	(a) Nitrous Oxide (N2O)	g	0.0012
	(a) Particulates (unspecified)	g	0.0340
	(a) Sulphur Oxides (SOx as SO2)	g	0.0800
	(s) Carbon (C)	g	0.2

(s) Nitrogen (N)	g	0.065
(s) Oils (unspecified)	g	0.001
(s) Phosphorus (P)	g	0.00399
(w) Ammonia (NH4+, NH3, as N)	g	0.0056
(w) Aromatic Hydrocarbons (unspecified)	g	0.000225
(w) BOD5 (Biochemical Oxygen Demand)	g	0.0000228
(w) COD (Chemical Oxygen Demand)	g	0.000738
(w) Copper (Cu+, Cu++)	g	0.00003
(w) Metals (unspecified)	g	0.00048
(w) Copper (Cu+, Cu++)	g	0.00034
(w) Chromium	g	0.00007
(w)Zinc	g	0.00005
(w) Iron	g	0.00126
(w)Hydrocarbons	g	0.156
(w) Nitrogenous Matter (unspecified, as N)	g	0.000539
(w) Oils (unspecified)	g	0.00702
(w) Phosphates (PO4 3-, HPO4, H2PO4-, H3PO4, as P)	g	0.00437263
(w) Salts (unspecified)	g	0.153
(w) Suspended Matter (unspecified)	g	0.0163
	litre	0.00002

DISPOSAL THROUGH INCINERTION METHOD:

Inputs:				
	Parameter	Unit	Value	
	Jute Shopping bag	tons	1.0000	
	Water Used (total)	litre	0.0010	
	Water: Unspecified Origin	litre	0.0010	
Output:				
Note: a: er	nission to air; s: emission to soil; w: emission t	o water		
Outputs:	(a) Ammonia (NH3)	g	0.019	
	(a) Aromatic Hydrocarbons (unspecified)	g	0.000	
	(a) Benzene (C6H6)	g	0.000	
	(a) Carbon Dioxide (CO2, biomass)	g	0.250	
	(a) Carbon Monoxide (CO)	g	0.0820	
	(a)Acetic acid	g	0.002	
	(a)Aldehyde (unspecified)	g	0.001	
	(a)Acetone	g	0.004	
	(a)Benzo(a)pyrene	g	0.0008	
	(a) Hydrocarbons (except methane)	g	0.103	
	(a) Nitrogen Oxides (NOx as NO2)	g	0.011	
	(a) Nitrous Oxide (N2O)	g	0.0012	
	(a) Particulates (unspecified)	g	0.0340	
	(a) Sulphur Oxides (SOx as SO2)	g	0.0800	
	(w) Ammonia (NH4+, NH3, as N)	g	0.0056	
	(w) Aromatic Hydrocarbons (unspecified)	g	0.00022	
	(w) BOD5 (Biochemical Oxygen Demand)	g	0.0000228	
	(w) COD (Chemical Oxygen Demand)	g	0.000738	
	(w) Copper (Cu+, Cu++)	g	0.00103	
	(w) Metals (unspecified)	g	0.254	
	(w) Nitrogenous Matter (unspecified, as N)	g	0.000539	
	(w) Oils (unspecified)	g	0.00702	
	(w) Phosphates (PO4 3-, HPO4, H2PO4-, H3PO4, as P)g 0.00437			
	(w) Salts (unspecified)	g	0.15	
	(w) Suspended Matter (unspecified)	g	0.0163	

(w) Water: Chemically Polluted	litre	0.00002
Energy	GJ	18.6